







Ethernet Switch Module



550-060

Product Description

From a centralized location, the FastHome™ Ethernet Switch Module creates an Ethernet data network and connects up to 5 personal computers and peripherals in the home. The module supports IEEE 802.3/802.3u standards (10/100Mbps) and includes a 12VDC 500mA power supply. Auto-negotiation is featured on all 5 ports of the module. There are LED panel indicators for power on and high-speed access/status. Gold-plated beryllium copper RJ45 contacts ensure long-lasting, reliable connections. This module is constructed of high-impact ABS plastic for durability. Installation of the module in a FastHome™ enclosure is easy, as nylon pins snap the unit into place without tools.

Creates Ethernet data network in the home

- Puts PC and peripheral connections in a central location
- Mounts in FastHome™ or similar enclosure
- Snaps into place without tools
- Indicates power and high-speed access on LED panel
- Enables auto-negotiation on all ports
- Features gold-plated beryllium copper contacts
- Supports network standards IEEE 802.3/802.3u (10/100Mbps)
- Includes a 12VDC 500mA power supply
- Dimensions: 6¹/₂" (W) x 2⁷/₈" (H) x 1" (D)
- Also available: FastHome™ enclosures and phone, TV, audio and power modules

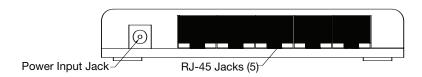


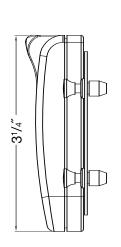


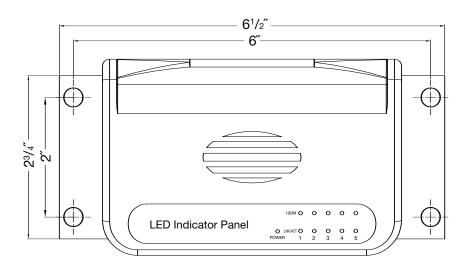


Specifications

FastHome™ Ethernet Switch Module







Mechanical Construction

Body: High-Impact ABS Plastic

RJ45 Contacts: Gold-Plated Beryllium Copper

Uplink Port: Slide Switch

Pins: Nylon, Black

Power Supply: 12VDC, 500mA

Other FastHome™ Products

550-010 Telephone/TV Hub Module 550-020 Telephone Hub Module 550-030 Data Hub Module

550-040 TV Combiner/Splitter Module

550-050 Audio Splitter Module

550-070 Power Module

550-080 RF Modulator Module

550-100 11" Surface Mount Enclosure

(7" W x 11" H x 35/16" D)

550-105 19" Surface Mount Enclosure

(149/16" W x 19" H x 45/16" D)

550-200 19" Flush Mount Enclosure

(143/8" W x 19" H x 31/2" D) 32" Flush Mount Enclosure

550-205

(143/8" W x 32" H x 31/2" D)

550-210 44" Flush Mount Enclosure

(143/8" W x 44" H x 31/2" D)

Ordering Information:

550-060 FastHome™ Ethernet Switch Module

Packaging

Each FastHome™ module is boxed individually.