# **MBE 4000**

The MBE 4000 lightweight, heavy-duty diesel engine maintains performance and fuel economy advantages at current emission levels.

# **Excellent Performance and Fuel Economy**


- SMART Fuel System maintains fuel economy and performance at reduced emissions
- DDEC® VI electronics monitor and control the engine and Aftertreatment System for peak efficiency

## **Engine Brake Technology Leader**

- Standard engine brake has up to 370 braking horsepower at no added cost or weight
- Optional premium engine brake has up to 510 braking horsepower
- Both engine brake options are known for quiet operation

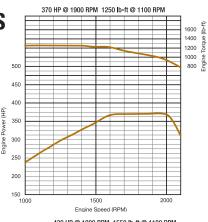
#### **Low Emissions**

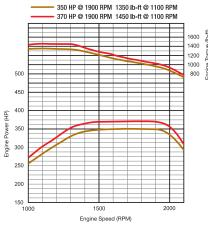
- Optimized Exhaust Gas Recirculation (EGR) system reduces nitrogen oxide (NOx) emissions by over 50%
- Aftertreatment System consisting of an Oxidation Catalyst and Diesel Particulate Filter reduces particulate matter emissions by 90%
- Electrostatic breather separator meets crankcase emissions requirements without added maintenance

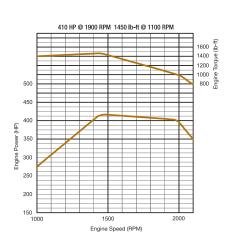


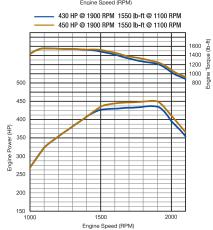
MBE 4000 Specifications				
Configuration	Inline 6 Cylinder			
Displacement	781.12 cu. in. (12.8 L)			
Compression Ratio	18:1			
Bore	5.04 in. (128 mm)			
Stroke	6.54 in. (166 mm)			
Weight (Dry)	2270 lb. (1030 kg)			
Electronics	DDEC VI			

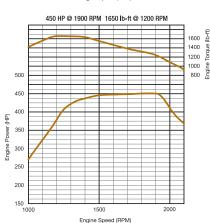
# **MBE 4000 POWER RATINGS**











## **Maintenance Intervals (Miles)**

Maintenance Item	Severe-Duty	Short-Haul	Long-Haul
Engine Oil and Filter Change	10,000	15,000	30,000
Fuel Filter Change	20,000	30,000	60,000
Valve Lash Adjustment	20,000 first-then 40,000	30,000 first-then 60,000	60,000 first-then 120,000

 $Severe-Duty: Less\ than\ 6,000\ annual\ miles.\ Short-Haul:\ 6,000\ to\ 60,000\ annual\ miles.\ Long-Haul:\ Over\ 60,000\ annual\ miles.$ 

#### Standard Warranty<sup>1</sup>

Warranty Limitations (Whichever Occurs First)		Repair Charge to b	Repair Charge to be Paid by Owner		
MBE 4000	Months	Miles / Kilometers	Parts	Labor	
Engine	0 - 24	Unlimited	No Charge	No Charge	
Accessories	0 - 24	0 - 100,000 mi. 0 - 160,000 km	No Charge	No Charge	
Upon expiration of the 24-month warranty coverage, but within 500,000 mi. / 800,000 km of use, the warranty continues to apply as follows:					
Major Components <sup>2</sup>	25 - 60	0 - 500,000 mi. 0 - 800,000 km	No Charge	100% of Service Outlet's Normal Charge	

<sup>&</sup>lt;sup>1</sup> See your Authorized Detroit Diesel service outlet for a copy of the warranty parchment for complete details.

<sup>&</sup>lt;sup>2</sup> Cylinder block/head, crankshaft, camshaft, main bearing botts, flywheel housing, connecting rod assemblies, oil cooler housing, water pump housing and air inlet housing

