

Motors for the Long Run!

High Quality AC & DC Motors

Visit us at www.marathonelectric.com

marathon[®] High Quality

HVAC

Fractional

Agricultural

Washdown **PowerWash**



48-256T Frame

- Built for the OEM and the replacement market
- Many designed-in features for easy installation
- Patented Voltage-Change-Device (VCD) for easy voltage selection
- Weather resistant reversing plugs for quick change in rotation
- Many shaft lengths and diameters available with combination key/flat
- Easy-to-read carton label with identification photo
- See Brochure SB525



Applications...

- Belted & Direct Drive Fans
- Vane Axial Fans
- Condenser & Centrifugal Fans
- Furnaces and Air Conditioners
- Exhaust Fans
- Blower Units
- Attic Fans



48-56 Frame

- Totally enclosed, Dripproof & Explosion Proof enclosures
- Rigid base, C-Face with rigid base and C-Face mountings available
- Stocked in both single and three phase
- Designs starting at 1/12 HP up to 3 HP
- Reduce inventory costs with innovative products like the Four-In-One, featuring a bolt-on removable rigid base, 1/4 through 10 HP
- See Brochure SB524



48-256T Frame

- Designed especially for the farmer or the OEM
- Extra-high starting torque designs: Chore Motor[®]. Crop Dryer, Auger Drive, Farm Duty, Centrifugal Fan and more
- Patented centrifugal Power Switch for extra starting power
- Manual reset overload thermal protection
- Fully gasketed design for additional protection
- See Brochure SB335



Applications...

- Poultry Feeders
- Silo Unloaders
- Crop Drying
- Compressors
- Conveyors
- Pumps
- Barn Cleaners
- Grain Stirrers




56-215T Frame

- USDA-approved white epoxy paint
- Cast conduit box with stainless steel cover
- Internal corrosion resistant coatings on frame, base, endshields, rotor & stator
- MAX GUARD[®] insulation svstem
- Single phase motors have electronic encapsulated starting switch
- 100% stainless steel three phase designs available, 1/2 through 10 HP
- See Brochure SB522

Applications...

- Dairies
- Beverage Plants
- Food Processing
- Slaughter Houses
- Bakeries
- Pharmaceutical Plants
- Car Washes



Applications... Gear Reducers

- Pumps
- Machine Tools
- Fans and Blowers
- Material Handling
- Machine Tools
 - Compressors
 - Conveyors



AC & DC Motors For Your **XRI®** Premium **XRI®** Severe

Pump



Efficient



56-508 Frame

- JM/JP close coupled pump, vertical & horizontal mounts
- Vertical solid shaft P-Base
- UL Listed Fire Pump
- Dripproof, Totally Enclosed, Severe Duty, IEEE-841, & **Explosion Proof enclosures**
- EPAct & NEMA Premium[™] Efficiency designs available
- Jet Pump in single and three phase
- Pool/Square flange available from 1/2through 2 HP



56-449T Frame

- Broadest range of XP motors in the industry
- Single phase fractional to Severe Duty 449T frame
- Class I Group D or Class I Groups C & D, Class II Groups F & G
- 1.15 service factor
- UL Listed for use with ANY PWM DRIVE on the market
- Available in EPAct & NEMA Premium[™] Efficiency
- Severe Duty Features
- See Brochure SB536



143-449T Frame

- Our XRI[®] design exceeds EPAct & NRCan efficiency standards
- · Offers high efficiency levels that meet NEMA Premium™
- Receive an eXtra Return on your energy Investment
- Built for high cycle or long run-time applications
- Dripproof, Totally Enclosed & **Explosion Proof enclosures**
- XRI[®] Totally Enclosed delivers 20:1 constant torque on variable frequency drive
- Comes with a full three year warranty
- See Brochure SB523



Applications...

- Pumps
- Gear Reducers
- Conveyors
- Compressors
- HVAC




143-449T Frame

- Premium efficient XRI® design
- 100% cast iron construction
- Internal and external epoxy coatings
- Brass drain and breather
- MAX GUARD[®] insulation system surpasses NEMA MG1, Part 31
- Meets IEEE45 USCG Marine Duty
- CSA Certified for Division 2 hazardous locations
- IEEE-841 meets IP56 & features special foot flatness, Inpro-Seal[®] bearing isolators and five year warranty
- See Brochure SB523

Applications...

- Refineries
- Food Processing
- Mines
- Foundries
- Chemical Plants
- Paper Making
- Saw Mills






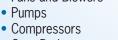
Applications...

- Centrifugal Pumps
- Hydraulic Pumps
- Water System Pumps
- Fire Pumps
- Turbine Pumps
- Vertical End Suction
- Propeller Pumps

Applications...

- Fans and Blowers
- Pumps
- Gear Reducers
- Machine Tools
- Conveyors
- PWM Drives





Toughest Applications

Medium Voltage IEC Globetrotter® Permanent Magnet DC Inverter & Vector Duty



449T-5013 Frame

- 100 through 800 HP
- Blue Chip XRI[®] Severe Duty features
- 100% Cast iron construction for reduced vibration
- Form-wound stator coils with Vacuum Pressure Impregnation (VPI) system
- Rotating shaft seals, Inpro[®] Smart Rings on each end
- NEMA Design B torques
- 5000 Frame comes with multiple foothole drillings for easy retrofit
- See Brochure SB530



Applications...

- Mining
- Paper Making
- Metal Processing
- Chemical Plants
- Refineries
- Food Processing
- Foundries



63-225M Frame

- Meets IEC 34 electrical standards and IEC 72 dimensions and tolerances
- Designed for 50/60 Hz
- operationIP55 Weatherproof
- enclosures • Wye Start-Delta Run on
- 7.5 KW & higherMeets EPAct and NRCan
- efficienciesDesign N with NEMA
- Design R with NEWA Design B torques
 Meets IEEE45 and IEC
- 60092 requirements for use in onshore & offshore
- See Brochure SB537

Applications...

- Machine Tools
- Textile Machinery
- Conveyors
- Pumps
- Blowers





56-182T Frame

- Performance matched to use with SCR or PWM DC controllers
- Low voltage 12 & 24 volt, or 90 & 180 volt available
- Delivers constant torque over 20:1 speed range
- Unique brush holder design provides easy access to brushes for replacement
- Available in TENV, TEFC, Explosion Proof, and Washdown Duty enclosures
- Two-year warranty



Applications...

- Extruders
 - Metal Processing
 - Pumps
 - Conveyors
 - Packaging Equipment




56-449T Frame

- microMAX[™] is a direct replacement for PMDC motors & delivers up to 1000:1 constant torque
- BLACK MAX[®] provides 1000:1 constant torque, maximum performance & cost-effective construction
- BLUE MAX[®] 2000 provides 2000:1 constant torque and cast iron construction
- MAX GUARD[®] insulation system exceeds NEMA MG 1-31 requirements & eliminates cable length restrictions
- See Brochure SB526

Applications...

- Material handling
- Machine Tools
- Conveyors
- Cranes and Hoists
- Test Stands
- Textile Applications
- Extruders





Specialty Designs, Best Quality, Broadest Product Line! We Provide It All!



Vertical Solid Shaft



Crusher Duty



Multi-Speed



Condenser Fan



Auger Drive



Oil Well Pumping



IEEE45 USCG Marine Duty



Woodworking



Automotive Duty



Pedestal Fan



Brake Motors



Dripproof Force Ventilated

The Marathon Electric Difference

We're A Company That Goes The Extra Distance

- Leader in Inverter Duty Motor Technology
- Best Equipped Test Labs in North America
- Low Vibration and Conservative Designs
- One of the Industry's Best Warranties
- ISO 9001:2000 Certified
- Members of:



World Class Test Facilities

Marathon Electric's National Voluntary Laboratory Accreditation Program (NVLAP) certified and UL/CSA Approved Laboratory permit our engineers to test motors from 1/10 to 1000 HP and generators through 2.5 MW. Fifteen computer-controlled test stands provide the power and flexibility for testing vector drives at 1 RPM, wind generators under load, or high speed compressor motors at 5000 RPM. Our advanced instrumentation is essential for CSA and UL approved tests. Besides IEEE 112B tests, a variety of optional tests such as harmonic content, torque ripple, vibration, sound, and corona inception can be provided to give the customer a complete picture of an excellent motor.

For additional information about our complete line of AC & DC motors, contact:





Marathon Electric Manufacturing Corporation 100 East Randolph St. • P.O. Box 8003 • Wausau, Wisconsin 54402 Call: (715) 675-3311 • Fax: (715) 675-8030 • www.marathonelectric.com SB527-6158M/7.5M/4-8/SK/TG

