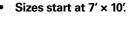

## Van Capability and Efficiency at a Fraction the Cost.

In a class above other inspection trailers, SwitchBack gives you a tiered diamond-plate cargo bench, rugged drawer cabinets, and a climate-controlled digital studio with your choice of rack-mounted control, display and recording equipment. A large picture window allows visual communication between operator and technician, ensuring fast, efficient inspection. Onboard generator options start at 4 kW, and an integral 15-gal washdown system keeps equipment clean and ready for the next job.

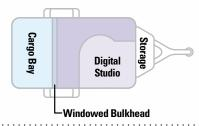
SwitchBack provides easy access to all your inspection equipment: crawlers systems, manhole cameras and push cameras, as well as basic digging and excavation tools. And because it's trailer-based, it literally switches from the back of one towing vehicle to another in minutes.

- Tiered, workbench-style tailgate with utility drawer presents equipment for quick, efficient set-up and operation.
- · Climate-controlled digital studio positions video equipment and controls within easy reach.
- Unlike an inspection van, your trailer investment is not tied to the life of a single vehicle power train.





Full Digital Video Support Enables Robust Video Analysis & Archiving.



- Dual Flood Lamps Illuminate Dark Areas.
- Wall-Hung Color Flat-Screen Monitor Displays Real-Time Inspection Footage.
  - 15-Gallon Washdown System with Recoiling Spray Hose Simplifies Cleanup.
- Shelf Holds Cable Reel at Standing Height.
- Spacious, Two-Tiered Shelving Presents Equipment for Easy, Injury-Free Retrieval.
- Heavy-Duty, Compartmentalized Drawers Hold 500 lb. of Accessories and Tools.
- Insulated Cabinet Houses Your Choice of 4 kW or Larger Generator.



