
SADDLE TRAXTM • GRANDETM

- Sales Tip: Use in toughest industrial environments where worker fatigue prevention is most critical. Ideal for multi-shift environments.
- Where to Specify: Any work cell where worker is at the station for prolonged periods of time.
- One of the 4 most comfortable mats available for dry area applications.
- Durable vinyl diamond-plate top surface is combined with dense closed cell foam base utilizing NOTRAX® exclusive UniFusion™ technology.
- UniFusion™ bond guaranteed for the life of the mat See warranty for details
- Overall mat thickness is a full ONE-INCH.
- · Sloped beveled foam on all 4 undersides affords easy access onto and off of mat.
- Manufacturer's warranty of 3 years is provided.
- Custom widths available











Gray

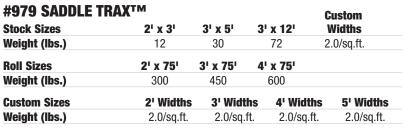
Black











Shipping Location: Superior Manufacturing Group - Moselle, MS 39459 * For applications on carpeted, finished or polished surfaces, Mat Hold (090 - pg.63) is recommended to minimize mat movement



MARBLE SOF-TYLE™ • GRANDE™

- Sales Tip: Easy to sweep clean or damp mop top surface. Recommend where there is attention to fatigue prevention and concern for the mat to match a décor.
- Where to Specify: Lab testing areas, Check-out counters, Order fulfillment lines, Pharmacies.
- One of the 4 most comfortable mats available for dry area applications.
- Smooth marble-pattern top surface of heavy-duty rubber is combined with dense closed cell foam base utilizing NOTRAX® exclusive UniFusion™ technology.
- UniFusion[™] bond guaranteed for the life of the mat See warranty for details
- Overall mat thickness is a full ONE-INCH.
- Sloped beveled foam on all 4 undersides affords easy access onto and off of mat.
- Manufacturer's warranty of 3 years is provided.
- · Custom widths available







Stock Sizes

Weight (lbs.)

Weight (lbs.)

Custom Sizes

Weight (lbs.)

Roll Sizes

#970 MARBLE SOF-TYLE™ GRANDE™ **Custom** 2' x 3' 3' x 5' 3' x 12' **Widths** 30 2.0/sq.ft. 12 72 4' x 75' 2' x 75' 3' x 75' 300 450 600 4' Widths 21 Widths 3' Widths 2.0/sq.ft. 2.0/sq.ft. 2.0/sq.ft.

Shipping Location: Superior Manufacturing Group - Moselle, MS 39459 * For applications on carpeted, finished or polished surfaces, Mat Hold (090 - pg.63) is recommended to minimize mat movement



Gray

Beige



PEBBLE TRAX® ● GRANDE™

- Sales Tip: Rubber top resists exposure to sparks from welding. Easy to clean non-directional top surface. Ideal for multi-shift environments.
- Where to Specify: Welding locations; work cells that are subjected to extreme traffic.
- One of the 4 most comfortable mats available for dry area applications.
- Pebble-embossed top surface of resilient SBR rubber is combined with dense closed cell foam base utilizing NOTRAX® exclusive UniFusion™ technology.
- UniFusion™ bond guaranteed for the life of the mat See warranty for details
- Overall mat thickness is a full ONE-INCH.
- · Sloped beveled foam on all 4 undersides affords easy access onto and off of mat.
- Manufacturer's warranty of 3 years is provided.
- · Custom widths available




















Stock Sizes	2' x 3'	3' x 5'	3' x 12'	Custom Widths		
Weight (lbs.)	12	30	72	2.0/sq.ft.		
Roll Sizes & Custom Sizes	2' x 75'	3' x 75'	4' x 75'	2' Widths	3' Widths	4' Widths
Weight (lbs.)	180	270	360	2.0/sg.ft.	2.0/sg.ft.	2.0/sq.ft.

^{*} For applications on carpeted, finished or polished surfaces, Mat Hold (090 – pg.63) is recommended to minimize mat movement



ERGO MATTM • GRANDETM

- Sales Tip: Ribs run the length of the mat. Rubber top resists exposure to sparks from welding. Ideal for multishift environments.
- Where to Specify: All busy work cells that require more slip resistance than average.
- One of the 4 most comfortable mats available for dry area applications.
- Corrugated ribbed top surface of resilient SBR rubber is combined with dense closed cell foam base utilizing NOTRAX® exclusive UniFusion™ technology.
- UniFusion[™] bond guaranteed for the life of the mat –
 See warranty for details
- Overall mat thickness is a full ONE-INCH.
- Sloped beveled foam on all 4 undersides affords easy access onto and off of mat.
- Manufacturer's warranty of 3 years is provided.
- · Custom widths available







RESULTS from INDEPENDENT TEST LABS & PRESENTED as COMPARISONS to OTHER NoTRAX® INDUSTRIAL MATS

Black

#974 ERGO MAT™ GRANDE™

Stock Sizes	2' x 3'	3' x 5'	3' x 12'	Custom Widths		
Weight (lbs.)	12	30	72	2.0/sq.ft.		
Roll Sizes & Custom Sizes	2' x 75'	3' x 75'	4' x 75'	2' Widths	3' Widths	4' Widths
Weight (lbs.)	300	450	600	2.0/sq.ft.	2.0/sq.ft.	2.0/sq.ft.









^{*} For applications on carpeted, finished or polished surfaces, Mat Hold (090 - pg.63) is recommended to minimize mat movement

CUSHION TRAX®

- Sales Tip: Diamond surface provides non-directional slip resistance.
- Where to Specify: Machine operating stations needing fatigue prevention and sure footing.
- Durable vinyl diamond-plate top surface is combined with dense closed cell foam base utilizing NOTRAX® exclusive UniFusion™ technology.
- UniFusion™ bond guaranteed for the life of the mat –
 See warranty for details
- Overall mat thickness is 9/16 inch.
- Sloped beveled foam on all 4 undersides affords easy access onto and off of mat.
- · Custom widths available















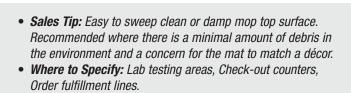




#479 CUSHION TRAXTM Custom								
Stock Sizes	2' x 3'	3' x 5'	3' x 12'	Widths				
Weight (lbs.)	9	20	48	1.36/sq.ft.				
Roll Sizes	2' x 75'	3' x 75'	4' x 75'					
Weight (lbs.)	215	320	425					
Custom Sizes	2¹ Widths	3' Widths	s 4' Width	s 5' Widths				
Weight (lbs.)	1.36/sq.ft.	1.36/sq.ft	. 1.36/sq.1	ft. 1.36/sq.ft.				


Shipping Location: Superior Manufacturing Group - Moselle, MS 39459
* For applications on carpeted, finished or polished surfaces, Mat Hold (090 – pg.63)
is recommended to minimize mat movement

MARBLE SOF-TYLE™



- Smooth marble-pattern top surface of heavy-duty rubber is combined with dense closed cell foam base utilizing NOTRAX® exclusive UniFusion™ technology.
- UniFusion™ bond guaranteed for the life of the mat –
 See warranty for details
- Overall mat thickness is 1/2 inch.
- Sloped beveled foam on all 4 undersides affords easy access onto and off of mat.
- · Custom widths available







			AND SOME
LE SOF-TY	LETM		Custom
2' x 3'	3' x 5'	3' x 12'	Widths
9	23	54	1.49/sq.ft.
2' x 75'	3' x 75'	4' x 75'	
224	335	447	
2' Widths	3¹ Widths	4' Widths	
1.49/sg.ft.	1.49/sg.ft.	1.49/sq.ft.	
	2' x 3' 9 2' x 75' 224 2' Widths	9 23 2' x 75' 3' x 75' 224 335 2' Widths 3' Widths	2' x 3' 3' x 5' 3' x 12' 9 23 54 2' x 75' 3' x 75' 4' x 75' 224 335 447 2' Widths 3' Widths 4' Widths

Shipping Location: Superior Manufacturing Group - Moselle, MS 39459
* For applications on carpeted, finished or polished surfaces, Mat Hold (090 – pg.63)
is recommended to minimize mat movement





Gray



PEBBLE TRAX®

- Sales Tip: Rubber top resists exposure to sparks from welding. Easy to clean nondirectional top surface.
- Where to Specify: Welding locations.
- Pebble-embossed top surface of resilient SBR rubber is combined with dense closed cell foam base utilizing NOTRAX® exclusive UniFusion™ technology.
- UniFusion™ bond guaranteed for the life of the mat –
 See warranty for details
- Overall mat thickness is 1/2 inch.
- Sloped beveled foam on all 4 undersides affords easy access onto and off of mat.
- · Custom widths available



















Stock Sizes	21 x 31	3' x 5'	3' x 12'	Custom Widths			
Weight (lbs.)	9	20	50	1.17/sq.ft.			
Roll Sizes & Custom Sizes	2' x 75'	3' x 75'	4' x 75'	2' Widths	3' Widths	4' Widths	
Weight (lbs.)	176	264	351	1.17/sq.ft.	1.17/sa.ft.	1.17/sq.ft.	

^{*} For applications on carpeted, finished or polished surfaces, Mat Hold (090 - pg.63) is recommended to minimize mat movement

ERGO MATTM



- Sales Tip: Ribs run the length of the mat. Rubber top resists exposure to sparks from welding.
- Where to Specify: Any work cell that requires added slip resistance.
- Corrugated ribbed top surface of resilient SBR rubber is combined with dense closed cell foam base utilizing NOTRAX® exclusive UniFusion™ technology.
- UniFusion[™] bond guaranteed for the life of the mat –
 See warranty for details
- Overall mat thickness is 1/2 inch.
- Sloped beveled foam on all 4 undersides affords easy access onto and off of mat.
- · Custom widths available







RESULTS from INDEPENDENT TEST LABS & PRESENTED as COMPARISONS to OTHER NoTRAX® INDUSTRIAL MATS

Black

#474 ERGO MATTM						
Stock Sizes	2' x 3'	3' x 5'	3' x 12'	Custom Widths		
Weight (lbs.)	9	20	50	1.31/sq.ft.		
Roll Sizes & Custom Sizes	2' x 75'	3' x 75'	4' x 75'	2' Widths	3' Widths	4' Widths
Weight (lbs.)	210	310	415	1.31/sq.ft.	1.31/sq.ft.	1.31/sq.ft.







^{*} For applications on carpeted, finished or polished surfaces, Mat Hold (090 – pg.63) is recommended to minimize mat movement

DIAMOND SOF-TREDTM w/DYNA-SHIELD®

- Sales Tip: The only mid-priced/high performance anti-fatigue sponge mat available; durability approaching that of competitive "laminated" mats. Extends service life by 50%.
- Where to Specify: Four top patterns to fit the needs of work stations where longer lasting fatigue protection is required.
- Unlike urethane or acrylic top coats that are applied after the mat is produced, Dyna-Shield® is manufactured into the mat to provide a long-wearing protection to the sponge antifatigue mat - Outperforms competitive products in tear resistance and tensile strength.
- Four designs of Dyna-Shield® sponge mats feature a 1/2 inch thickness.
- All four sides are beveled to minimize trip hazards.





DYNA-SHIELD®



Black / Yellow



Stock Sizes	2' x 3'	2' x 6'	3' x 4'	3' x 5'	3' x 6'	3' x 12'
Weight (lbs.)	5	9.7	10	12.2	14.4	28.5
Roll Sizes & Custom Sizes	2' x 60'	3' x 60'	4' x 60'	2' Widths	3' Widths	4' Widths
Weight (lbs.)	94	151	184.5	.78/sq.ft.	.78/sq.ft.	.78/sq.ft.





















#417

#413

PEBBLE STEP SOF-TREDTM w/DYNA-SHIELD®

- Sales Tip: Offers better than average fatigue relief in a mat that outlasts traditional "sponge" matting.
- Where to Specify: Work stations where the need for longer lasting fatigue protection is required.
- Pebble-embossed PVC sponge manufactured with NOTRAX® exclusive Dyna-Shield® protective top layer - Outperforms competitive products in tear resistance and tensile strength.
- Non-directional top surface ensures excellent traction while remaining easy to clean.
- Overall thickness is 3/8 inch.
- All four sides are beveled to minimize trip hazards.



#415 PEBBLE STEP	SOF-TRE	D тм				
Stock Sizes	2' x 3'	2' x 6'	3' x 4'	3' x 5'	3' x 6'	3' x 12'
Weight (lbs.)	4.1	7.56	7.56	10.2	12	23.7
Roll Sizes & Custom Sizes	2' x 60'	3' x 60'	4' x 60'	2' Widths	3' Widths	4' Widths
Weight (lbs.)	76	114.6	150.9	.64/sq.ft.	.64/sq.ft.	.64/sq.ft.



#T17

SUPERFOAM®



- Sales Tip: Extremely light-weight anti-fatigue mat designed especially for ease of handling and ergonomic comfort.
- Where to Specify: For environments where traditionally much heavier and bulkier mats are used such as: assembly lines, workstations, laboratories, and even home workshops.
- Made from a closed cell PVC Nitrile foam blend, does not absorb liquids and is highly resistant to greases, oils, animal & vegetable fats.
- Overall thickness is 5/8 inch.
- · Available in rolls & custom lengths.
- All four sides are beveled to minimize trip hazards (even on rolls and custom lengths.







#T17 SUPERFOAM®						
Stock Sizes	31 x 21	31 x 31	3' x 4'	3' x 5'	3' x 6'	31 x 81
Weight (lbs.)	4.8	7.3	9.7	12.1	14.5	19.4
Roll Sizes & Custom Sizes	3' x 75'	4' x 75'	3¹ Widths	4' Widths		
Weight (lbs.)	181.4	241.9	.81/sq.ft.	.81/sq.ft.		



AIRUG®

SOF-TRED™








- features; SOF-TRED™ version for easy sweeping.
- Where to Specify: Work stations where anti-fatigue matting is needed at a low cost.
- Basic anti-fatigue protection provided through 2 versions of this Industry standard.
- PVC closed cell foam relieves leg and back discomfort; provides a barrier to cold floors.
- Overall thickness is 3/8 inch (Sof-Tred also available in 9/16")
- All four sides are beveled to minimize trip hazards.











#410	AIRUG®	(& #411)
------	---------------	----------

•	,						
Stock Sizes	27" x 3'	27" x 5'	2' x 3'	3' x 5'	3' x 12'		
Weight (lbs.) 3/8" thick	3.5	5.6	3	7.4	17		
Weight (lbs.) 9/16" thick	N/A	N/A	6	16	37		
Roll Sizes & Custom Sizes	2' x 60'	3' x 60'	4' x 60'	*6' x 60'	2' Widths	3' Widths	4' Widths
Weight (lbs.) 3/8" thick	53.6	80.9	106	162	0.45/sq.ft.	0.45/sq.ft.	0.45/sq.ft.
Weight (lbs.) 9/16" thick	125	185	250	N/A	1.00/sq.ft.	1.00/sq.ft.	1.00/sq.ft.
*Rlack Only							

Shipping Location: Superior Manufacturing Group - Moselle, MS 39459



#411 Black

#410 Gray

#410 Black



