

STELLAR® 10621 TECHNICAL SPECIFICATION GUIDE



STELLAR® 10621 TECHNICAL SPECIFICATION GUIDE

SPECIFICATION INFORMATION

Crane Rating: 60,000 ft-lbs (8.30 ton-m)
Standard Boom Length: 11' (3.35) from CL of Crane

Boom Extension:

1st stage: Hydraulic 60" (152.4 cm)
2nd stage: Hydraulic 60" (152.4 cm)

Max. Horizontal Reach: 21' (6.40 m) from CL of Crane

Max. Vertical Lift: 23' (7.01 m)

(from crane base)

Boom Elevation: -5° to +80°

Stowed Height: 35.5" (90.2 cm)

(crane only)

Mounting Space Required: 20" x 21" (50.8 x 53.3 cm)

Shipping Weight: 2150 lbs (975 kg)

Controls: Radio control standard

for all functions.

Winch:

Rope Diameter: 7/16" (1.11 cm)
 Line pull speed: 60 ft/min (18.29 m)
 Max. single part line: 5000 lbs (2268 kg)
 Max. double part line: 10,000 lbs (4535 kg)

Rotation: 400° power

(worm gear)

Lifting Capacities: 10,000 lbs @ 6' (4536 kg @ 1.83 m)

2,850 lbs @ 21'0" (1293 kg @ 6.40 m)

Power Supply Required: PTO & Pump

8 gpm @ 3000 psi (30.3 lpm @ 207 bars)

NOTE: All Stellar cranes meet ANSI B30.5 and OSHA 1910.180 specifications. Specifications subject to change without notification.

DEFINING CHARACTERISTICS

Stellar[®] CDT[™] Equipped

The Stellar CDT equipped cranes will engage and communicate with the crane operator by using multiple sensory indicators when approaching maximum capacity. This will include the use of colored LED lights and pulsating vibrations. The Stellar CDT control system will also allow the operator to go into a boost mode and operate at nearly 120% of its normal operating capacity for a short period of time.

Remote Control

Stellar Industries was the first U.S. manufacturer to include the state-of-the-art fully proportional multifunctional remote control as a standard feature. The radio remote incorporates a variable speed trigger that allows the operators to feather the crane with precise control. Additionally, the radio remote control handle features engine start/stop functions, compressor on/off, engine speed controls, and an emergency shut-off.

Planetary Drive Winch System

To maximize winch speed, Stellar Industries has incorporated a planetary drive winch system with line speeds up to 60-ft/min (18.29 m), giving the 10621 crane over twice the speed of the competition. In addition to speed, the planetary winch also provides mechanical and hydraulic breaks for added security.

Hexagonal Boom Design

Hexagonal booms are stronger and greatly reduce boom flex and side to side movement.

Greaseless Bushings

Maintenance free greaseless bushings.

Stainless Steel Pivot Pins

Lower maintenance and extend life.

21' of Hydraulic Reach

2-stage hydraulic extensions. No manual extensions.

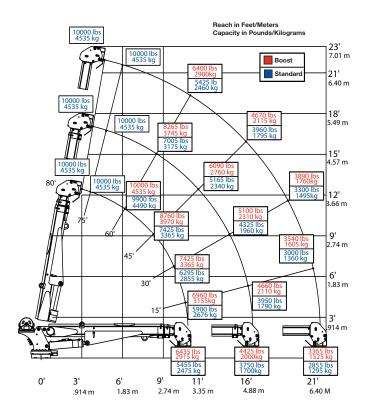
Dual Acting Counter Balance Valves

Integrated into cylinders.

Flip Sheave Standard

Anti Two-Block Device

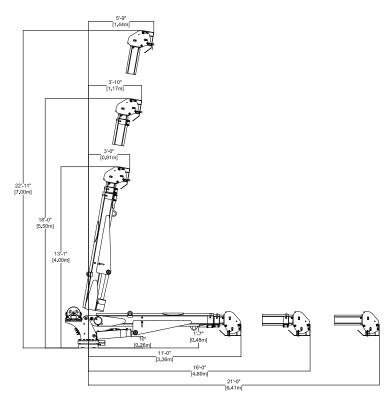
■ 10621 CAPACITY CHART



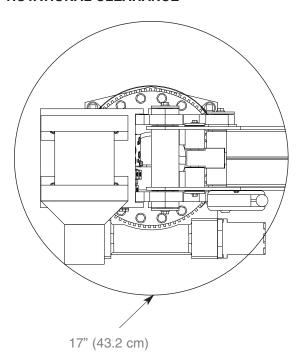
Weight of load handling devices are part of the load lifted and must be deducted from the capacity.

Maximum 1 - part line capacity is 5000 lbs. (2270 kg). For greater loads, use 2 - part line.

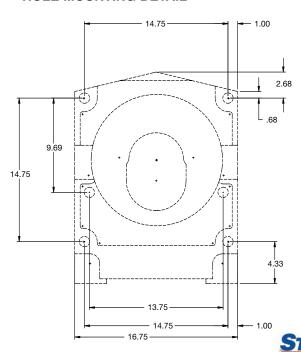
GEOMETRIC DIMENSIONS



- ROTATIONAL CLEARANCE



- HOLE MOUNTING DETAIL



Service Bodies

TMAX2-11 Service Body

Applicable Chassis: 19000 GVWR Chassis

and up

Crane Models: 6620

 Cab to Axle:
 84" (213.36 cm)

 Body Length Nominal:
 133" (337.82 cm)

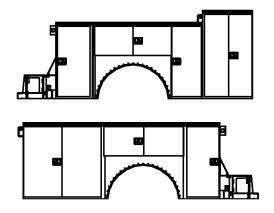
 Body Height:
 52" (132.08 cm)

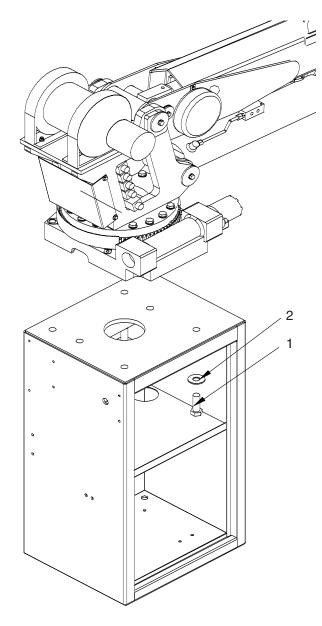
 Body Width:
 94" (238.76 cm)

 Compartment Depth:
 22" (55.88 cm)

 Floor Width:
 50" (127 cm)

Net Weight: 3600 lbs (1632.93 kg)





Item	Part	Description	Qty.
1	5199	Cap Scr 1.00-8x3.00 HHGRB ZY	6
2	1433	Washer 1.00 USS Flat Zinc	6

Your local dealer:



Our People. Our Products.

190 State Street P.O. Box 169

Garner, IA 50438

Telephone: (641) 923-3741 • (800) 321-3741

Fax: (641) 923-2812

Internet: www.stellarindustries.com Email: sales@stellarindustries.com

An Employee Owned Company.

Copyright © 2008 Stellar Industries, Inc.