



SANUS Speaker Mounts

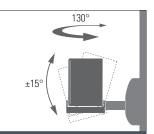


Tilt and Swivel Speaker Wall Mount; sold in pairs

DIMENSIONS (w x d x h) 5.3" x 11" – 15" x 9.3" 13.3 x 28 – 38.1 x 23.5 cm

FINISH Black – WMS2b

FEATURESAdjust to fit various size bookshelf speakers



WEIGHT CAPACITY

15 lbs / 6.8 kg | Bookshelf speakers



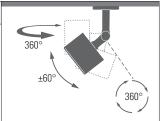
Tilt and Swivel Speaker Mounts for wall or ceiling; sold in pairs

DIMENSIONS (w x d x h)1-bolt speaker mount:
1.25" x 4.25" - 5.8" x 1.15"
3.2 x 10.8 - 14.6 x 2.9 cm

2-bolt speaker mount: 1.25" x 4.25" - 5.8" x 3.25" 3.2 x 10.8 - 14.6 x 8.3 cm FINISH

Black – WMS3b Silver – WMS3s White – WMS3w FEATURES

Configures for wall or ceiling installation Decorative caps conceal assembly hardware Includes two speaker adapter brackets



WEIGHT CAPACITY

8 lbs / 3.6 kg | Surround speaker



MODEL WMS3

Tilt and Swivel Speaker Mounts for wall or ceiling; sold in five-pack



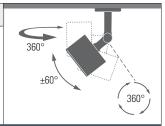
DIMENSIONS (w x d x h)

1-bolt speaker mount: 1.25" x 4.25" - 5.8" x 1.15" 3.2 x 10.8 - 14.6 x 2.9 cm

2-bolt speaker mount: 1.25" x 4.25" - 5.8" x 3.25" 3.2 x 10.8 - 14.6 x 8.3 cm FINISH

Black – WMS5b Silver – WMS5s White – WMS5w FEATURES

Configures for wall or ceiling installation Decorative caps conceal assembly hardware Includes two speaker adapter brackets



WEIGHT CAPACITY

8 lbs / 3.6 kg | Surround speaker

