

















### Set Up. Plug In. Lecture Time.

At 8:45 AM, Professor Buchanan starts to set up his classroom. He'll be lecturing today, so he aligns the RHOMBII tables to face the front of the classroom and plugs each row into a single wall outlet. The built-in power module on each table's work surface makes it easy for students to take notes on their laptops. By 9:00 AM, Professor Buchanan is all set up at the RHOMBII lectern, and his students at the tables, eager to learn.



RHOMBII Lectern



Built-in Power Module



Technology Support

Designed to support evolving technology,

RHOMBII helps increase productivity for

both faculty and students in any learning environment.









### Ready. Set. Collaborate.

At 10:50 AM, Megan Lunz takes over the space. She organizes the RHOMBII tables into small meeting stations so the students can work on their group projects. Designed to flip and nest, moving RHOMBII is a simple, one-person job. The entire room changes in a matter of minutes to support the intention for the space. Collaboration is at the core of today's activity, so the RHOMBII adjusts to maximize results.



2.5" Casters with Brakes or Glides



Concealable Power Module



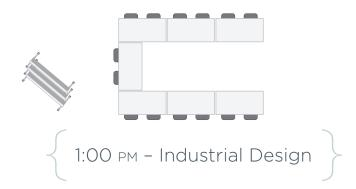
Full-width Modesty Panels

RHOMBII was designed to
enhance communication
so visions and ideas can be brought to life.









### Flip It. Nest It. Be Productive.

The students in Industrial Design have been developing packaging solutions. They've reconfigured the room to better support today's to-do's: student presentations followed by group discussion. With unlocking casters, it's easy to move the room around. The RHOMBII top also flips up with power and data folded neatly inside the modesty panel, so the unused tables nest tightly together. In this arrangement, both demonstration and dialogue are supported within a single configuration.



Folded Modesty Panel



Tables Nesting



Table Legs Nested

With a table that adjusts to the needs of any space,

RHOMBII allows you to transform one room

into the work space you think up, time and time again.









6:00 рм - Quarterly Department Meeting

### Unfold. Gang. Discuss.

As the sun goes down, the Anthropology Department kicks off their quarterly planning session. Faculty members push the RHOMBII tables together to support their conversation and to increase the amount of available work space. Because RHOMBII tables easily daisy chain together, each individual table has access to power and data from a single wall outlet. Kim Johnson powers up the agenda from her laptop as the wheels for the third quarter are set in motion.



Cord Management



Work Surface

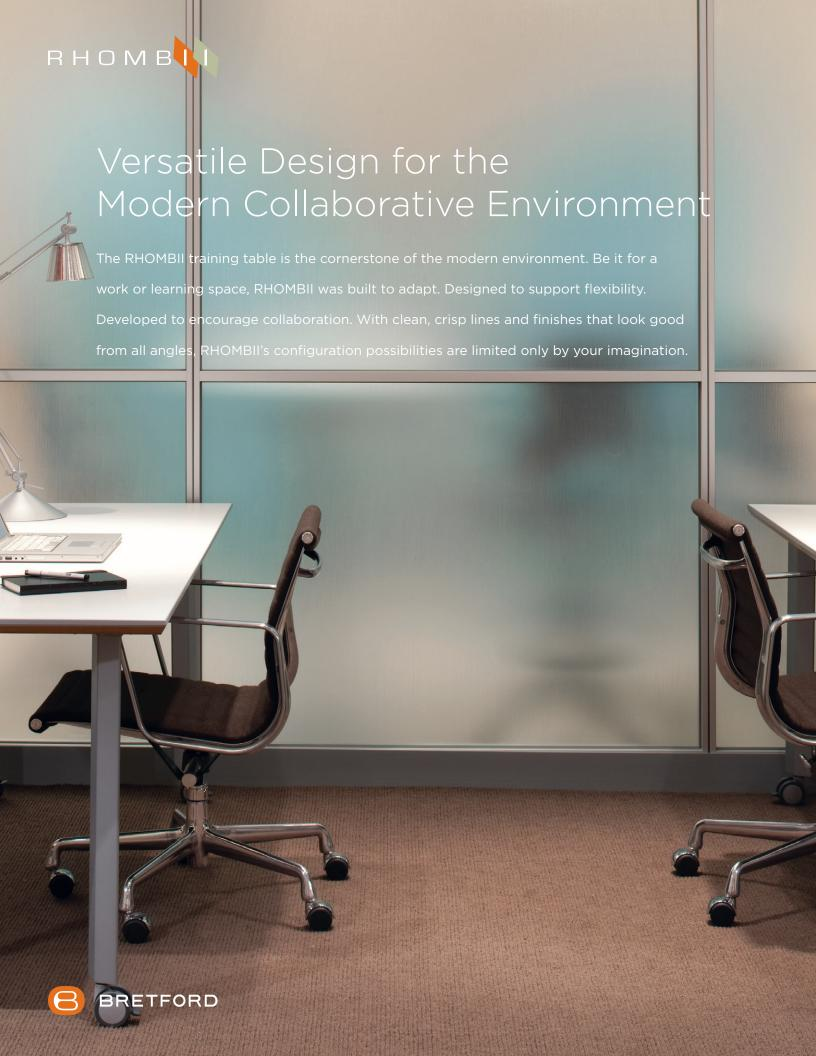


Ganging Tabletops

The need for supportive, flexible power and data was built into every inch of RHOMBII.



















# Customize Your Space

Our in-house design and engineering team will work closely with you to help customize your space from top to bottom. With over sixty years of expertise in designing and manufacturing thousands of dependable furniture products and as an Alliance Partner with Herman Miller, Bretford is your single source for complete environment solutions.



## Built to Last

Our RHOMBII tables are finished with powder paints to withstand long-term use. The tables and lectern were designed and engineered for durability and safety to outlast generations of users. And they're backed by a 12-year standard warranty to ensure they work for you, year after year.



#### RHOMBII FLIP-TOP T-BASE TRAINING TABLE

Base Model #	$W \times D \times H$
PRMFT4224	42" × 24" × 29"
PRMFT4230	42" × 30" × 29"
PRMFT4824	48" × 24" × 29"
PRMFT4830	48" × 30" × 29"
PRMFT5424	54" × 24" × 29"
PRMFT5430	54" × 30" × 29"
PRMFT6024	60" × 24" × 29"
PRMFT6030	60" x 30" x 29"
PRMFT6624	66" x 24" x 29"
PRMFT6630	66" × 30" × 29"
PRMFT7224	72" x 24" x 29"
PRMFT7230	72" × 30" × 29"

### RHOMBII 4-LEGGED TRAINING TABLE

Base Model #	$W \times D \times H$
PRM4L4224	42" × 24" × 29"
PRM4L4230	42" × 30" × 29"
PRM4L4824	48" × 24" × 29"
PRM4L4830	48" x 30" x 29"
PRM4L5424	54" × 24" × 29"
PRM4L5430	54" × 30" × 29"
PRM4L6024	60" × 24" × 29"
PRM4L6030	60" x 30" x 29"
PRM4L6624	66" x 24" x 29"
PRM4L6630	66" × 30" × 29"
PRM4L7224	72" × 24" × 29"
PRM4L7230	72" × 30" × 29"

#### **RHOMBII LECTERN**

Coming soon.



#### **TABLETOPS**

RHOMBII comes in Veneer with a 3mm Hardwood Edge, or Laminate with either a 2mm Polypropylene or a Knife Edge. (Customization is available upon request.)



Veneer with a 3mm Hardwood Edge (04)



Laminate with a 2mm Polypropylene Edge (16)



Laminate Knife with a 2mm Polypropylene Edge (17)

#### HOW TO ORDER

When ordering Rhombii tables, the following options are available:

Base Model + C With Casters
Base Model + G With Glides

Base Model + CM With Casters and Modesty Panel

Base Model + GM With Glides and Modesty Panel

 Base Model + CMP
 With Casters, Modesty Panel and Power Ready

 Base Model + GMP
 With Glides, Modesty Panel and Power Ready

 Paint Base Color
 For full listing of colors, visit www.bretford.com

 Laminate or Veneer
 For full listing of colors, visit www.bretford.com

 Trim Color
 For full listing of colors, visit www.bretford.com

16 2mm Edge Band Detail

17 MDF Knife with 2mm Bumper Edge Detail

**04** 3mm Hardwood Edge Detail

NOTE: When ordering 3mm Hardwood Edge, (edge 04) a trim color is not required.

**Example:** Flip-Top Table 30" x 60"; Casters; Modesty Panel; Raven Base Color; Natural Maple Laminate; Raven Trim; 2mm T-Mold Edge Detail.



⊥ L Ba HM Laminate

16 Edge R

NOTE: RHOMBII tables are available through Bretford's Quick Ship Program. See www.bretford.com for more details.



Our laminate RHOMBII tables have earned GREENGUARD Certification. Through this designation and in partnership with facilities managers, designers, architects, and dealers, Bretford is helping to create healthier, collaborative work and learning areas.

