
Solenoid valves 6240





Solenoid valve 6240 The compact power valve

Gases, drinking water, hot liquids and steam are the application focuses of the type 6240 piston valve. The body, seals and design were selected in accordance with the required certificates and general requirements.

The piston solenoid valve 6240 combines the advantages of a servo-controlled and a direct-acting valve. It is suitable for both high pressures and large diameters. The fixed coupling between the pilot valve and piston of the main seat ensures complete opening even without differential pressure. The advanced piston design and optimal fluidic geometry allow surprisingly good flow rates even with small diameters.

Overview of versions and properties

The material and construction form the basis for a valve's reliability and safe operation. Especially fuel gases and steam place high requirements on the materials used. The 2/2-way piston valve type 6240 features a large selection of tested materials. This makes it possible to adapt the valve to specific applications.

The following versions are available:

Pressure range: 0 to 25 bar for liquids (up to 40 bar for gaseous media)

Media temperature: –40 to +180 °C

Sealing materials: FKM, EPDM, PTFE, PTFE/PEEK

Slide ring bearing

Diameters: DN 6 and DN 12

Body material: brass, stainless steel (316 I)

• Process connections: 1/4, 3/8, 1/2 in G, NPT

Max. Kv value: 2.2 m³/h






Stainless steel body

Brass body

Versions optimized for applications are also available, in addition to certifications, facilitating the choice of the right valve. The following table provides an overview.

Certifications:	Certificates:	Options:
ATEX	FDA compliant	Up to 40 bar
IEC EX	Drinking water KTW + W270	Nominal diameter DN 12
UL (in preparation)	BAM	Up to +180 °C
CSA (in preparation)		Steam version
DVGW		Slide ring bearing



6240 with epoxy O-ring sealed coil

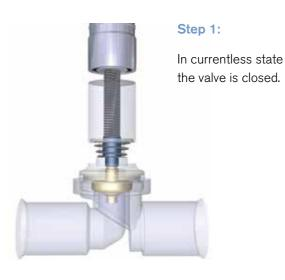
The positive thermal conductivity of the epoxy coating of the coil increases operational reliability in a 100 % duty cycle.

4 Solenoid valves 6240 Solenoid valves 6240

Functioning principle

Spring-coupled piston valve

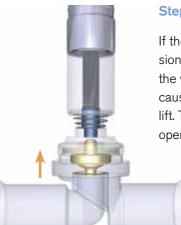
The anchor of the pilot valve is firmly connected by a spring to the piston of the main valve. The springcoupling ensures that a force is exerted directly on the piston when the valve is switched on, causing the main valve to open. Even without differential pressure this force is sufficient to open the valve completely. At a high differential pressure the switching of the valve is determined essentially by the characteristics of the servo valve. In this case the differential pressure supports the opening behaviour of the main valve. This technology ensures reliable opening of the valve throughout the entire pressure range.



Step 2:

If voltage is applied the coil tensions the plunger core and the pilot valve seat opens.





Step 4:

If the plunger is tensioned by switching of the valve, this likewise causes the piston to lift. The main valve seat opens completely.

Due to its moment of inertia the spring acts as a coupling and allows successive and gentle opening and closing. Combined with a slide ring bearing, this provides for a long service life.

Sample applications

Steam applications

With a stainless steel body and PTFE as the seal material the type 6240 is the ideal solution for applications with steam and

Such applications include washing systems, high-pressure sterilization equipment up to 6 bar or coffee makers.





Gases and liquids

The type 6240 can be used for many different applications. For example, it is suitable for filling and emptying gas systems, as well as controlling slightly aggressive liquids. Certifications in accordance with KTW and W270 are available for drinking water applications.

Applications in this sector include fire extinguishing and distillery systems, gas supply and water treatment facilities, as well as temperature control technology.

Pharmaceutical and chemical lab applications

Test labs use a diverse range of ultra-pure gases for analysis purposes. They are stored in bottles and reduced to a delivery pressure of 8 to 25 bar by a pressure reducer for supply to the test equipment. The type 6240 is ideal for such applications due to its mediaresistant materials such as stainless steel and PEEK/PTFE.



6 Solenoid valves 6240 Solenoid valves 6240


Features and benefits


Fluidic design and robust construction


Highly durable and resistant


Effective explosion protection

Compact and highly efficient









Body variants and pressure ranges

The brass version of the valve is suitable for controlling liquids and gases. The special fluidic form (ramp design) of the valve body enables maximum flow rates. The stainless steel version allows use in slightly acidic and alkaline solutions.

The wall thicknesses and high-quality PEEK/PTFE packing of the valve 6240 make it possible to switch at operating pressures of up to 40 bar (gaseous) and 25 bar (liquid).

Dry gases, steam and hot oils

For applications in gases the device is available with PTFE sliding rings, which ensure low-wear operation and long maintenance intervals even when used with dry gases. The "oil and grease-free" version can be used in oxygen applications.

The high-quality PTFE/PEEK packing, in combination with the stainless steel body, offers reliable functionality at steam and oil temperatures up to +180 °C.

Explosion protection

The Ex versions of the coil system (AC10, AC19-K, AC19-L) are suitable for use in areas with explosive gas-air mixtures and dust-air mixtures in Zone 1. The electrical connection is encapsulated for this purpose. The plug is not detachable. The electrical connection is established by means of the moulded cable.

As an alternative connection, a version is available with a terminal connection box AC10 for diameter DN 6.

Compact power bundle

The especially compact design of the fixed-coupling piston system (see page 6) in combination with the time-tested coil systems AC10 and AC19 make the type 6240 valve a compact power bundle, despite the low electric power consumption.

In addition, connector plugs are available for electrical over-excitation and/or power reduction (Kick and Drop).

8 Solenoid valves 6240 Solenoid valves 6240

The product spectrum at a glance

	Version					Pressure r	range [bar]	[m³/h]	Vol	tage / freque	ncy		Pc	wer consumpt	ion		Respon	se time		Version										
version	Body material	Orifice [mm]	Port connection	Coil size [mm]	Liquid media	Gaseous media	Kv value water [m³	24/DC	24/50	230/50	Inrush AC [VA]	Operation AC [VA]	Operation AC [W]	Warm coil DC [W]	Cold coil DC [W]	Open [ms]	Close [ms]	Body material	Version											
				G 1/4					Х	Х	Х																			
		388	6	NPT 1/4	32	0 – 16		0.6	Х	А	А	32	18	8 10	10	12	20	50	Brass											
		Bra	O	G 3/8	32		10	0.0	Х	Х	Х	02	10	Ö	10	12	20	30	ä											
				NPT 3/8					Х	А	А																			
	Standard (FKM seal,			(G	(G 1/4					Х	Х	Χ									Standard (FKM seal,
	edia temperature ·10 to + 140 °C)	6	6	NPT 1/4	32	0 -	0 – 16	0.6	Х	А	А	A 32 A	18 8	8	8 10	12 20	20	50		media temperature - 10 to + 140 °C)										
			Ü	G 3/8	-				Х	А	А			Ü			20													
				NPT 3/8					А	А	Α																			
		-		G 1/2	G 1/2	42	0 – 16	- 16	2.2	Х	Х	Х	105	5 37	37 16	16	21	40	100	-										
		ss steel		NPT 1/2					А	А	А							ess steel												
		Stainless	Stainle	Stainle	Stainle	Stainle	Stainle	Stainle	Stainle	G 1/4					Х	Х	X								Stainless					
			6	NPT 1/4	32	0 -	16	0.6	А	Α	А	32	18 8	8 10	8 10	12	20	50												
(PT	mperature and steam TFE/PEEK seal,			G 3/8					Х	X	Х								High temperature and steam (PTFE/PEEK seal,											
	edia temperature 40 to + 180 °C)			NPT 3/8					А	Α	Α								media temperature −40 to +180 °C)											
			12											12	12	G 1/2	42	0 – 16 2.2	Х	X	X	105	37 16	16	5 16	21	40	100		
				NPT 1/2					А	Α	А																			
H	High pressure			G 1/4					X	Х	X									High pressure										
(PT	PTFE/FKM seal, edia temperature	Brass	6	NPT 1/4	40	0 – 25	0 – 40	0.6	А	А	А	40	23	23 10	10 12	10 12 1	12 14	20	50	Brass	(PTFE/FKM seal, media temperature									
	media temperature - 10 to + 140 °C)	ш -		G 3/8 NPT 3/8					X A	X A	X A								<u> </u>	-10 to +140 °C)										

x = available in standard versionA = available on request

10 Solenoid valves 6240 11

Accessories: Connectors

The connectors 2508 and 2509 are available as accessories supplement and expand the application spectrum of the solenoid valve. Besides visualization of the switching state and various standard functions, an energy-saving reduced power version (2508 LR) is available for extended duty cycles.

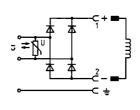
Without circuitry, 2-pin + protective conductor

Voltage	Constant current	Order no. without cable
0 to 250 V/AC/DC	max. 6 A	008 376
Technical data		Order no.
with conduit threads		137 943



With rectifier and varistor

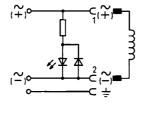
Voltage	Constant current	Order no. without cable
12 to 240 V/AC/DC	max. 1 A	008 374





With LED

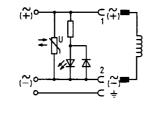
Voltage	Constant current	Order no. without cable	Order no. 3 m cable
12 to 24 V/AC/DC	max. 6 A	008 360	783 575
100 to 120 V/AC/DC	max. 6 A	008 361	-
200 to 240 V/AC/DC	max. 6 A	008 362	783 577





With LED and varistor

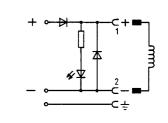
Voltage	Constant current	Order no. without cable	Order no. 3 m cable
12 to 24 V/AC/DC	max. 6 A	008 360	783 579
100 to 120 V/AC/DC	max. 6 A	008 361	783 581
200 to 240 V/AC/DC	max. 6 A	008 362	783 583
Technical data			Order no.
with conduit threads			137 944 M
with conduit threads			137 945 N
with conduit threads			137 946 P





With polarity protection, recovery diode and LED

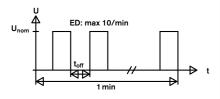
Voltage	Constant current	Order no. without cable	Order no. 3 m cable
12 to 24 V/DC	max. 1 A	008 373	783 587






With power reduction type 2508 LR

Technical data		Order no.
Operating voltage U _{nom}	12 – 24 VDC Supply voltage according to IEC 364-4-41 (PELV)	
Max. current	1.5 A (starting), 0.4 A (holding)	
Starting power (Pnom) depends on valve	max. 36 W at 24 V (18 W at 12 V)	212 511
Holding power (1/4 x P _{nom}) depends on valve	max. 9 W at 24 V (4.5 W at 12 V)	212311
Over-excitation time	ca. 350 ms	
Max. duty cycle LED	10/min	
Off time t _{off} between two start-ups	min. 1 sec	





See also data sheet for type 2508



12 Solenoid valves 6240 Solenoid valves 6240

Bürkert - Close to You



Bürkert Fluid Control Systems Christian-Bürkert-Straße 13-17 74653 Ingelfingen Germany

Tel.: +49 (0) 7940/10-0 Fax: +49 (0) 7940/10-91 204

info@burkert.com www.burkert.com