# SDAV1

SDAV1/6626/B - Black

- 1



This classic American style in Matte Black or Warm Cherry fits comfortably in almost any decor. Framed wooden doors with integrated mullions and glass panes complete the aesthetic.





Overall dimensions: 50"W x 31"H x 22.5"D 1270 x 787 x 571mm

 Interior: includes two adjustable shelves

 Upper opening:
 43"W × 6.8"H × 19.3"D

 1094 × 174 × 492mm

 Door (each bay):
 19.25"W × 16.6"H × 18"D

 489 × 421 × 457mm

TV's up to 55"

#### Capacities:

 Top:
 100 lbs. (45kg)

 Upper opening:
 75 lbs. (34kg)

 Each interior shelf:
 50 lbs. (23kg)



Overall dimensions: 66"W x 26"H x 20"D 1676 x 660 x 508mm

 Interior: includes six adjustable shelves

 Outer doors (each bay):
 19.3"W x 20.75"H x 16.5"D

 490 x 527 x 419mm

 Center door:
 19"W x 20.75"H x 16.5"D

 482 x 527 x 419mm

 Capacities:
 TV's up to 75"

 Top:
 200 lbs. (90kg)

 Each interior shelf:
 50 lbs. (23kg)



### CONTEMPORARY SLEEK & STREAMLINED

This sleek, sophisticated design features recessed glass top and cabinet door fronts complemented by thick, wooden side panels in a Wenge Espresso finish.





7224

Overall dimensions: 72"W x 24"H x 20"D 1829 x 610 x 508mm Outer door (each bay): 20"W x 19"H x 18"D 508 x 482 x 457mm

Interior: includes two adjustable shelves

Center opening:

28"W x 8"H x 18.8"D 710 x 203 x 477mm

Capacities:	TV's up to 80"
Тор:	200 lbs. (90kg)
Upper opening:	50 lbs. (23kg)
Each interior shelf:	50 lbs. (23kg)

Center flip-down door: 28"W x 9.75"H x 18.8"D 710 x 247x 477mm

SDAV4/7126 - Light Cherry

0:

-

1

8

**MANNANANA** 



### 7126

Overall dimensions: 71"W x 26"H x 21.25"D 1804 x 660 x 540mm

Capacities:	TV's up to 80
Top:	80 lbs. (36kg)
Upper opening:	30 lbs. (14kg)
Each interior shelf:	20 lbs. (9kg)

Interior: includes two adjustable shelves

Center opening: 20.6"W x 8.8"H x 15.75"D 522 x 223 x 401mm

Center Drawer:

18.9"W x 6.77"H x 15.43"D 480 x 172 x 392mm

Outer door (each bay): 20.6"W x 17.6"H x 17.5"D 523 x 447 x 445mm

### **TRANSITIONAL** SHAKER STYLE, MODERNIZED

Light and airy, designed to house today's electronics. High legs, open framed Smoked Glass Doors and wide speaker cavity with drawer in Light Cherry finish.





### SDAV5



Overall dimensions: 72"W x 25"H x 21"D 1829 x 636 x 533mm

Interior: includes two adjustable shelves

Center opening: 26.4"W x 8.2"H x 17.1"D 670 x 208 x 435mm

Center Drawer: 22.87

22.87"W x 6.77"H x 15.43"D 581 x 172 x 392mm

Outer door (each bay): 20.7"W x 17"H x 18.5"D 526 x 432 x 469mm

Capacities:	TV's up to 80'
Top:	80 lbs. (36kg)
Upper opening:	30 lbs. (14kg)
Each interior shelf:	20 lbs. (9kg)

**Capacities:** TV's up op: 80 lbs.

9





## SDAV6





### COMFORTABLE, MODERN DESIGN

Nicely proportioned, simple geometric, mid century modern shape with Black Smoked Glass Sliding Doors across entire front. Medium Walnut finish.

6426

Overall dimensions: 64"W x 26"H x 21.25"D

Capacities:	TV's up to 70"
Top:	80 lbs. (36kg)
Each interior shelf:	20 lbs. (9kg)

Interior: includes three adjustable shelves

Each Bay:

20.2"W x 18.25"H x 17"D 513 x 464 x 433mm

1625 x 667 x 540mm

SDAV7/6629 - Warm Cherry

-7





### **TRADITIONAL** TIMELESS, AMERICAN CLASSIC

Big, tall and roomy, perfect for today's electronics. Full-width center enclosure accommodates larger speaker bars. Warm Cherry finish with Smoked Glass Doors.

## SDAV7

6	1	$\frown$	
$\square$	$\bigcirc$		$\mathcal{I}$
$\sim$			

Overall dimensions:	66"W x 29"H x 20"D
	1678 x 739 x 508mm

Capacities:	TV's up to 75'
Top:	60 lbs. (27kg)
Upper opening:	30 lbs. (14kg)
Each interior shelf:	20 lbs. (9kg)

Interior: includes three adjustable shelves

Center opening: 5.

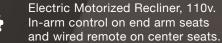
5.12"H x 59"W x 16"D 130 x 1500 x 410mm

Outer door (each bay): 19.4"W x 16.38 H x 16.1"D 492 x 416 x 410mm The **TC3** offers comfort, style and value. Proper ergonomic design, generous padding and quality materials ensure maximum comfort that performs over time.

This **motorized recliner** will please every member of the family, ensuring total comfort hour after hour while enjoying favorite movies and sporting events. The cup holders add a convenient place for any hot or cold beverage.

### **AVBASICS** THEATER SEATING

### MECHANISM



#### **COVER MATERIAL**



Upholstered in 100% black bonded leather. It is soft and easy to care for leather, which is excellent for everyday use and ideal for families and pets.



#### **QUICK SHIP & ASSEMBLY**

Enjoy your furniture sooner than later. AV Basics Seating are in stock and ready to ship from Connecticut. Easy Clip Assembly.

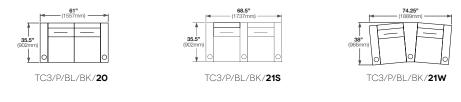
#### WARRANTY

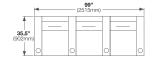


Limited three year non-transferable warranty on frame, springs & recline mechanism, one year on electrical components and all cover material.

TC3/P/BL/BK/32S & TC3/P/BL/BK/42S

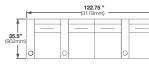




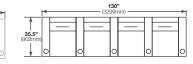


110.5" (2804mm)



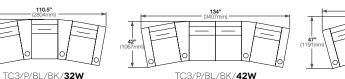


TC3/P/BL/BK/42S





### TC3 THEATER SEATING





### Furniture Shaped By Your Needs®

### SALAMANDER CUSTOM

#### **CUSTOM THEATER SEATING**

- Many Styles of Recliners, Manual or Powered
- Customizable Modular Solutions, Unlimited Possibilities
- Top Grain Leathers, 40+ Covers
   & Custom Detail Options
- Premium Quality, Built-to-Order in 15 Days
- Lifetime Warranty, Made in USA

For twenty years, Salamander Designs has been passionate about designing and manufacturing innovative, highquality and customizable entertainment furniture. As an award-winning industry leader, we build furniture that is shaped by your needs.

Creating functional furniture that seamlessly integrates your lifestyle with today's technology is our mission. We consider our design philosophy to be the perfect fusion of visual design, functional engineering and solid craftsmanship.

#### **CUSTOM AV CABINETS**

- Unique Styles in Various Finishes
- Modular Systems, Unlimited Possibilities
- Hand Built in the USA
- Limited Lifetime Warranty
- Custom Performance Options Include; Active Cooling, Media Storage, Accent Lighting, TV Mount Integration, Speaker Integration & More

Synergy Triple 20 Cherry Black

Denver Walnut 236