KLEENTEK®

Electrostatic Oil Cleaners







KLEENTEK

A Varnish Removal Solution For Your Entire System Ensuring Optimal Machine Performance

Varnish Deteriorates Machine Performance

As machinery runs, a chemical process called oxidation occurs — forming tar, varnish and sludge. Varnish acts as a catalyst to shorten the life of lubricants. In addition, the tacky nature of varnish attracts other contaminants, converting smooth metal surfaces to sandpaper.

Products of oil oxidation coat the hydraulic servo, proportional and cartridge valves which forces the friction in these valves to increase. Unfortunately, the change in friction in these highly sensitive, close tolerance components can cause unwanted effects, including:

- · Loss of control stability
- · Constant valve adjustment
- Reduced machine performance
- Erratic cycle times
- · Increased downtime
- Slow start-ups

Solving Varnish Problems

Unlike traditional oil filtration, the Kleentek patented electrostatic technology removes all insoluble contaminants, including degradation by-products that are responsible for varnish. Kleentek electrostatic oil cleaners actually clean the system. The technology allows the lubricants to act as a system cleaner, stripping varnish away one molecular layer at a time.

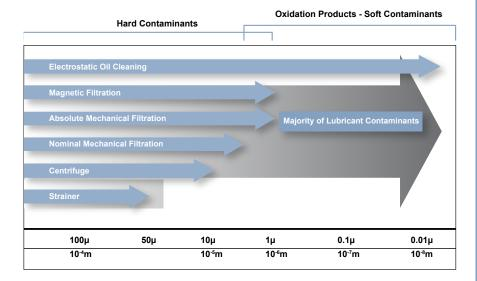


reservoir-curable with Kleentek

The End Of Contaminants **And System Downtime**

Kleentek systems have the unique ability to draw contaminants of all sizes out of the oil, trapping them on the surface of a collector. This removal of all insoluble contaminants, including tars and varnishes, allows you to achieve ultimate machine performance.

Traditional mechanical filters remove only large particles, while Kleentek electrostatic systems are particle size independent, allowing submicronic particles as well as large contaminants to be removed from any nonconductive liquid. This means that only insoluble oil contaminants are extracted. Soluble additives present in the oil are not affected. In addition, because the Kleentek system is so effective at maintaining oil cleanliness, it significantly reduces the need for repeated oil changes.



The Benefits Of Kleentek

Kleentek electrostatic oil cleaners provide significant benefits and return on investment.

Some of the benefits include:

- · Varnish-free lube and hydraulic oil circuits
- Extended oil life
- · Avoidance of unplanned outages
- Improved heat exchanger performance
- · Energy savings by lowering the coefficient of friction in mechanical equipment
- · Extended seal and o-ring life
- · Elimination of costly system flushes

Typical Varnish-Related **Problems**



Plugged filter from static discharge



Varnished valve



Varnished bearing surface

Kleentek solutions become a key element of your reliability program and an essential partner in profitable operations and maintenance. Kleentek systems often pay for themselves many times over in the first year of operation.






KLEENTEK

Treatable Fluids

- Compressor Oil
- Hydraulic Oil
- Lubricating Oil
- Gear Oil
- Phosphate Esters
- Transformer Oil
- Turbine Oil
- Many Other Non-Conductive Fluids



UAS[®] www.kleentek.com

The Kleentek System



A Multitude of Industries Served

Power Generation

Eliminates servo valve failures on turbines.

Pulp and Paper

Eliminates servo valves sticking on calendering stacks and hydraulic press sections.

Refining/Chemicals

Eliminates varnish problems on turbo compressors.

Injection Molding

Improves accuracy and reduces friction on highly sensitive, close tolerance components.

Automotive / Assembly

Eliminates transfer line hydraulic system failures.

Steel Processing

Eliminates servo valve failures on temper mill hydraulic systems.

Marine

5

Eliminates servo valve failures on controlled pitch propeller systems.

Virtually any other hydraulic and petroleum fluid application.



-

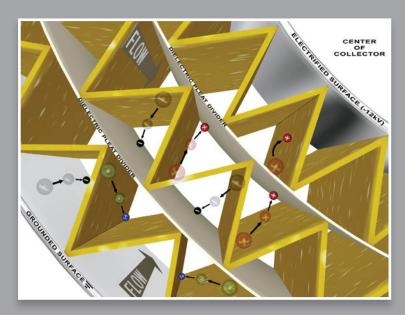
KLEENTEK°

Advanced Technology **Unparalled Performance**

Kleentek utilizes a kidney-loop process that draws oil from a main reservoir and circulates it at very low from hydraulic fluids and lubricating oils.

Using the principles of electrostatics to collect fluid contaminants, Kleentek's patented design utilizes gradient force, allowing it to take advantage of the natural charge that each contaminant contains. Contaminants with a positive charge are drawn those with an inherent negative charge are drawn toward a grounded surface.

As the fluid flows freely through the system, Kleentek removes contaminants, submicronic particles, dust, dirt and products of oil oxidation, including tars and varnishes. These contaminants are trapped in the collector for easy disposal.



High-Capacity Contaminant Collection

Kleentek's pleated collection element is housed within a stainless steel chamber. Depending on the application, these high-capacity collection elements provide continual operation from 2,000 to 8,000 hours.

Designed For Industrial Applications


Kleentek offers five models to meet the needs of virtually any hydraulic or oil lubricating application and performance requirement.

Kleentek units are specifically designed to accommodate individual hydraulic and hydrostatic systems. These units are designed to be installed as dedicated systems.









Kleentest

Kleentest goes beyond traditional testing because we check products of oil oxidation at the molecular level, as well as checking for particulate.

By performing a Colormetric test — the analysis of insoluble oil contamination of hydraulic and lubricating oils — Kleentek can effectively identify varnish potential. This procedure involves drawing oil and soluble additives through a 0.45 micron insoluble portion is identified by the color and shade of stain.

A Spectrophotometer analyzes the light reflectance of this color and shade of stain, then compares it to a clean, unused patch giving a total color difference. This total color difference is charted by Colormetric value and cleanliness level to give a definitive answer to the question, "How's your oil?"

Specifications

ATIONS	Model	Cleaning Chamer Capacity		Flow Rate		Width		Length		Height		Weight	
		Gal	Liters	GPM	LPM	Inches	cm	Inches	cm	Inches	cm	lb	kg
UNIT SPECIFICATIONS	DOC-R3	0.79	3	0.25	0.94	11.1	28.2	14	35.6	26.15	66.4	42	19.1
	DOC-N10	3.17	12	0.5	1.9	12.75	32.4	17.75	45.1	21.5	54.6	37	16.8
	DOC-S10												
	DOC-N25	5.01	19	1.5	5.7	12.75	32.4	17.75	45.1	29.5	75	122	55.5
	DOC-S25												
	DOC-N50	9.24	35	2.8	11.4	15.75	40	27.91	70.9	33.75	85.73	150	68
	DOC-N100	18.48	70	5.5	20.8	20.75	52.7	43.25	109.8	33.25	104.8	270	122.5

System voltage 115/1/60.

	Oil Viscosity											
	Method	cSt	SUS	cSt	SUS	cSt	SUS	cSt	SUS			
ENTS	Temperature	40 C	110 F	40 C	110 F	40 C	110 F	40 C	110 F			
	Grade	32	150	46	210	68	300	100	460			
REME	Model	Gallons of Oil										
L REQUIREMENTS	DOC-R3	10	105		74		50		32			
	DOC-N10 DOC-S10	660		449		291		211				
OIL	DOC-N25 DOC-S25	1,638		1,136		766		502				
	DOC-N50	3,170		2,193		1,479		1,004				
	DOC-N100	6,340		4,385		2,959		2,008				

1. Unit capacity may vary depending upon application.

2. Performance specification based upon units with pump options and oil at 140° F (60° C) or less.

3. Oil viscosity guidelines: contact an authorized dealer for specific application requirements



N100 Hazardous Location **Electric Option**



www.kleentek.com



Why Choose Kleentek?

A world-renowned reputation.

For more than 30 years, we've been the industry leader in electrostatic oil cleaning systems — a proven track record that speaks for itself.

Commitment to quality products.

Measuring our quality against documented expectations, we practice continuous improvement methods to anticipate challenges and implement successful solutions.

Unparalleled customer support.

As a customer-driven solutions provider, we earn credibility and establish successful relationships by exceeding expectations for professional service and attitude.

Innovative technical leadership.

Always, we keep technology at the forefront — ensuring continuous product advancements through ongoing investments in design and manufacturing.

CLARCOR Industrial Air

11501 Outlook Street, Suite 100 | Overland Park, KS 66211 | United States | T: +1.800.821.2222

United States

4440 Creek Road Cincinnati, Ohio 45242 United States

T: +1-800-252-4647

Email: filtration@clarcor.com

www.uasinc.com

