# SIMPSON

### **U/HU**

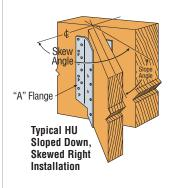
See Hanger Options General Notes. Not all slope and skew combinations are available.

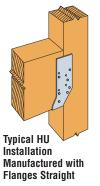
#### SLOPED AND/OR SKEWED

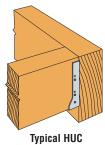
- For low-cost, code-reported 45° skews, see SUR/SUL and HSUR/HSUL. See also LSU/LSSU connectors.
- · These options only apply to wood-to-wood connections.
- U/HU may be skewed to a maximum of 45° and sloped to a maximum of 45°. Hangers 51/2" or less in width may be skewed to 671/2°. Hangers skewed 51°- 67½° require a square cut.
- For all options, uplift loads are 0.75 of table loads.
- For combined slopes and skews, the maximum allowable download is 0.80 of the table load.
- For skewed hangers 3%16" and less in width, the allowable download is 100% of the table load. For skewed hangers over 39/16" in width the allowable download is 80% of the table load. For slope only, the allowable download is 100% of the table load.

#### STRAIGHT OR CONCEALED FLANGE

- HU is available with the A flanges straight at 100% of the table loads if  $W \ge 3\frac{1}{2}$ ".
- If W < 3", use N10 nails at 0.64 of the table load.
- If  $W \ge 3$ ", use 10d nails at 0.84 of the table load.
- HU is available with A flanges concealed, provided the W dimension is 25/16" or greater, at 100% of the table load. Specify HUC.
- . HU is available with one flange concealed when the W dimension is less than 25/16" at 100% of the table load.
- · For skewed only HUC hangers, the flange on the acute side can be concealed at 100% of the table load. See table for skew limitations.
- · For sloped only hangers, flanges can be concealed at 100% of the table load.
- For sloped and skewed hangers, the flange on the acute side can be concealed at 0.80 of the table load. Contact Simpson Strong-Tie for skew limitations.
- · When nailing into the carrying member's end grain, the allowable load is 0.67 of the table load.
- For welding see technical bulletin T-HUHUC-W (see page 190 for details).





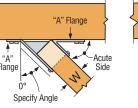


Installed on a Beam

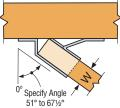
# Flange Maximum Skew Degree for Skewed HUC Hangers

Hanger Width	Maximum Skew
25/16"	26°
2%"	26°
2%16"	29°
2¾"	29°
31⁄8"	37°
31⁄4"	38°
35/16"	39°
3%6"	42°
41/8"	42°
4%2 <mark>"</mark>	42°

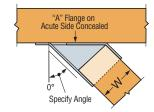
1. Widths greater than 49/32" maximum skew is 45°.



Top View U Hanger Skewed Right < 51° (Square Cut)



Top View U Hanger Skewed Right ≥ 51° (Square Cut)



**Top View HUC** Concealed Hanger Skewed Right (Square Cut)

C-2009 © 2008 SIMPSON STRONG-TIE COMPANY INC. PRINTED 12/08

## LGU/MGU/HGU/HHGU/LGUM/HGUM

See Hanger Options General Notes.

#### **CONCEALED FLANGE**

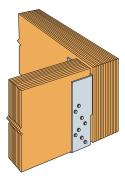
LGU, MGU, HGU, HHGU and HGUM hangers are available with one flange concealed. Order as an "X" version and specify flange to conceal. Example: LGU3.25X, Right flange concealed.

Allowable Loads for One Flange Concealed Option:

- LGU Series = 1.00 of table load
- HGU Series = 0.75 of table load
- MGU Series = 0.88 of table load
- HHGU Series = 0.75 of table load
- HGUM = contact Simpson Strong-Tie

Note: MGU3.63, MGU5.25 and HGU5.25 can not be concealed.

- LGUM and HGUM hangers are available skewed at 45°. Contact Simpson Strong-Tie for allowable loads.
- LGU, MGU, HGU and HHGU are not available in skew options.



Typical GU Installation with Right Flange Concealed