

STELLAR® 10621/10628 TECHNICAL SPECIFICATION GUIDE



R Our People. Our Products.

STELLAR® 10621/10628 TECHNICAL SPECIFICATION GUIDE

SPECIFICATION INFORMATION

Crane Rating:	70,800 ft-lbs (9.79 ton-m)*
10621 Boom Length: 10628 Boom Length:	11' (3.35 m) from CL of Crane 12' 4" (3.76 m) from CL of Crane
10621 Boom Extension: • 1st stage: • 2nd stage:	Hydraulic 60" (152.4 cm) Hydraulic 60" (152.4 cm)
10628 Boom Extension: • 1st stage: • 2nd stage:	Hydraulic 96" (243.8 cm) Hydraulic 96" (243.8 cm)
10621 Max. Reach: 10628 Max. Reach:	21' (6.40 m) from CL of Crane 28'6" (8.64 m) from CL of Crane
10621 Max. Vertical Lift: 10628 Max. Vertical Lift:	23' (7.01 m) 30' 4" (8.64 m)
Boom Elevation:	-5° to +80°
Stowed Height: (crane only)	34" (86.4 cm) crane only
Mounting Space Required:	20" x 21" (50.8 x 53.3 cm)
Shipping Weight:	2900 lbs (1315 kg)
Controls:	Radio control standard for all functions.
Winch: • Rope Diameter: • Line pull speed: • Max. single part line: • Max. double part line:	7/16" (1.11 cm) 60 ft/min (18.29 m) 5000 lbs (2268 kg) 10,000 lbs (4535 kg)
Rotation:	400° power (worm gear)
10621 Lifting Capacities:	10,000 lbs @ 6' (4536 kg @ 1.83 m)** 3,365 lbs @ 21' (1525 kg @ 6.40 m)**
10628 Lifting Capacities:	10,000 lbs @ 6' (4536 kg @ 1.83 m)** 2495 lbs @ 28'6'' (1130 kg @ 8.69 m)**
Power Supply Required:	PTO & Pump 8 gpm @ 3000 psi (30.3 lpm @ 207 bars)

NOTE: All Stellar cranes meet ANSI B30.5 and OSHA 1910.180 specifications. Specifications subject to change without notification.

Stellar[®] CDT[™] Equipped

The Stellar CDT equipped cranes will engage and communicate with the crane operator by using multiple sensory indicators when approaching maximum capacity. This will include the use of colored LED lights and pulsating vibrations. The Stellar CDT control system will also allow the operator to go into a boost mode and operate at nearly 120% of its normal operating capacity for a short period of time.

Remote Control

Stellar Industries was the first U.S. manufacturer to include the state-of-the-art fully proportional multifunctional remote control as a standard feature. The radio remote incorporates a variable speed trigger that allows the operators to feather the crane with precise control. Additionally, the radio remote control handle features engine start/stop functions, compressor on/off, engine speed controls, and an emergency shut-off.

Planetary Drive Winch System

To maximize winch speed, Stellar Industries has incorporated a planetary drive winch system with line speeds up to 60-ft/min (18.29 m), giving the 10621/10628 crane over twice the speed of the competition. In addition to speed, the planetary winch also provides mechanical and hydraulic breaks for added security.

Hexagonal Boom Design

Hexagonal booms are stronger and greatly reduce boom flex and side to side movement.

Greaseless Bushings

Maintenance free greaseless bushings.

Stainless Steel Pivot Pins

Lower maintenance and extend life.

21' and 28'4" of Hydraulic Reach

2-stage hydraulic extensions. No manual extensions.

Dual Acting Counter Balance Valves Integrated into cylinders.

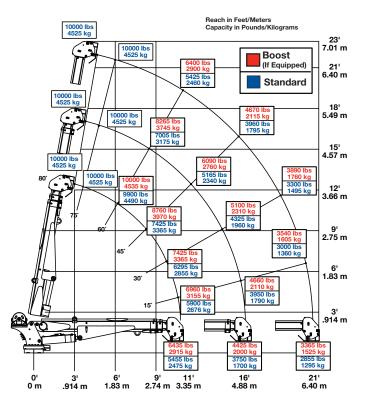
Flip Sheave Standard

Anti Two-Block Device

DEFINING CHARACTERISTICS

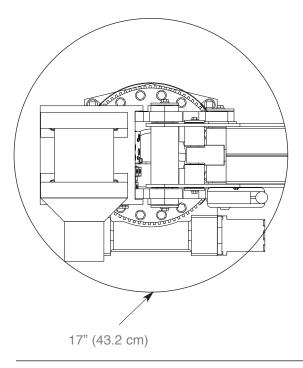
^{*}Crane rating in Boost Mode. Normal crane rating is 60,000 ft-lbs (8.30 ton-m) **Maximum capacities in Boost Mode.

10621 CAPACITY CHART

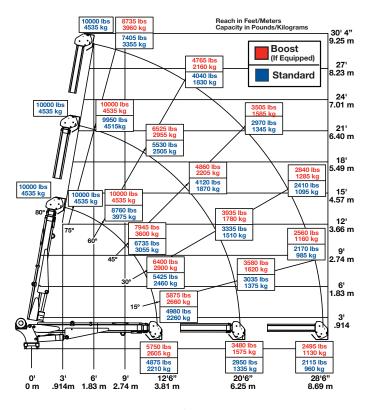


Weight of load handling devices are part of the load lifted and must be deducted from the capacity. Maximum 1 - part line capacity is 5000 lbs. (2270 kg). For greater loads, use 2 - part line.

ROTATIONAL CLEARANCE

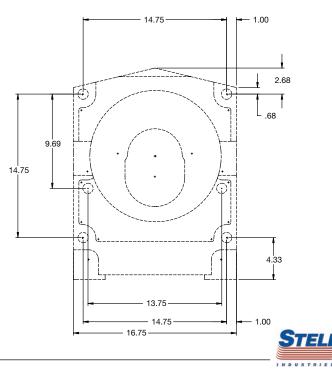


10628 CAPACITY CHART



Weight of load handling devices are part of the load lifted and must be deducted from the capacity. Maximum 1 - part line capacity is 5000 lbs. (2270 kg). For greater loads, use 2 - part line.

HOLE MOUNTING DETAIL



■ TMAX[™] Service Bodies

TMAX2-11[™] Service Body (11' Body)

Applicable Chassis:	25000 GVWR Chassis and up
Crane Models:	7621 7628 9621 9628 10621 10628 12621 12628
Cab to Ayle:	$8/1^{\circ}$ (213 36 cm)

Cab to Axie:	84 (213.36 CM)
Body Length Nominal:	133" (337.82 cm)
Body Height:	52" (132.08 cm)
Body Width:	94" (238.76 cm)
Compartment Depth:	22" (55.88 cm)
Floor Width:	50" (127 cm)
Net Weight:	3600 lbs (1632.93 kg)

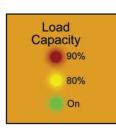
TMAX2-14[™] Service Body (14' Body)

Applicable Chassis:	Body (14' Body) 25000 GVWR Chassis and up
Crane Models:	7621 7628 9621 9628 10621 10628 12621 12628
Cab to Axle: Body Length Nominal: Body Height: Body Width: Compartment Depth: Floor Width: Net Weight:	52" (132.08 cm) 94" (238.76 cm)

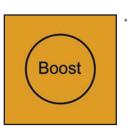
S

Stellar[®] Crane Dynamics Technology[™] (CDT[™])

A proprietary collection of revolutionary features that includes a two-way communication and feedback feature, a crane boosting feature, and an enhanced safety-monitoring feature.



• The new Stellar[®] CDT[™] equipped cranes are the first in the mechanics crane market to offer integral capacity alert into the handheld controller. This system alerts the operator of increasing loads before they reach maximum capacity.



 Through the use of proprietary technology, the Stellar[®] CDT[™] system can also allow operators who exceed standard capacity to productively operate through that situation by increasing crane capacity to 118% of its normal operating capacity for a short period of time.



The new Stellar[®] CDT[™] equipped cranes feature an enhanced safety system. If a device intended to monitor the capacity of the crane operates incorrectly, the crane will put itself into safe mode. Safe mode will allow the operator to work with the crane at a reduced speed until the safety device is in proper working order.

Your local dealer:



190 State Street P.O. Box 169 Garner, IA 50438 Telephone: (641) 923-3741 • (800) 321-3741 Fax: (641) 923-2812 Internet: www.stellarindustries.com Email: sales@stellarindustries.com

> An Employee Owned Company. Copyright © 2011 Stellar Industries, Inc. 5/11