

FREE FLOAT® STEAM TRAP

MODEL J3S-X

FREE FLOAT STEAM TRAP WITH THERMOSTATIC AIR VENTING

Benefits

An all-stainless steel free float steam trap for increased durability with tight shutoff for use on small to medium-size process equipment.

- Self-modulating free float provides continuous, smooth, low velocity condensate discharge as process loads vary, for maximum performance.
- 2. Unique rotational seating design eliminates concentrated wear to provide long life.
- Thermostatic capsule (X-element) with "fail open" feature vents air automatically until close-to-steam temperature.
- 4. Easy, inline access to internal parts simplifies cleaning and lowers maintenance costs.
- Rugged float construction with up to 1740 psig hydraulic shock rating ensures excellent resistance to water hammer.
- 6. Built-in screen with large surface area ensures extended trouble-free service.



Specifications

Model		J3S-X		
Connection		Screwed	Flanged	
Size (in)		1/2, 3/4, 1	½, ¾, 1	
Orifice No.		2, 5, 10, 14, 21		
Maximum Operating Pressure (psig)	PMO	30, 75, 150, 200, 300		
Maximum Differential Pressure (psi)	Δ PMX	30, 75, 150, 200, 300		
Minimum Operating Pressure (psig)		Vac	uum	
Maximum Operating Temperature (°F)	TMO	42	28	
Maximum Allowable Pressure (psig)	PMA	30	00	
Maximum Allowable Temperature	TMA	42	28	

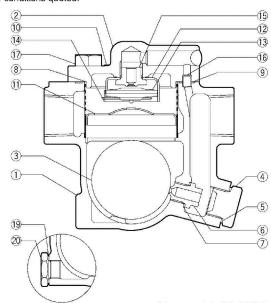
Connections and sizes in bold are standard

ACAUTION

To avoid abnormal operation, accidents or serious injury, DO NOT use this product outside of the specification range. Local regulations may restrict the use of this product to below the conditions quoted.

No.	Description	Material	ASTM/AISI*	JIS
1)	Body	Cast Stainless Steel	A351 Gr.CF8	=
2)	Cover	Cast Stainless Steel	A351 Gr.CF8	1
3)F	Float	Stainless Steel	AISI316L	SUS316L
Ð	Orifice Plug	Cast Stainless Steel	A351 Gr.CF8	-
MR	Orifice Plug Gasket	Stainless Steel	AISI316L	SUS316L
)R	Orifice	J	Ţ	
MB	Orifice Gasket	Stainless Steel	AISI316L	SUS316L
)R	Screen	Stainless Steel	AISI430	SUS430
MR	Cover Gasket	Fluorine Resin	PTFE	PTFE
)	Nameplate	Stainless Steel	AISI304	SUS304
)B	Float Cover	Stainless Steel	AISI304	SUS304
)R	X-element Guide	Stainless Steel	AISI304	SUS304
)R	X-element	Stainless Steel	I	
)R	Spring Clip	Stainless Steel	AISI304	SUS304
R	Air Vent Valve Seat	Stainless Steel	AISI420F	SUS420F
Ď	Connector	Stainless Steel	AISI416	SUS416
)	Cover Bolt	Stainless Steel	AISI304	SUS304
3)	Flange**	Cast Stainless Steel	A351 Gr.CF8	l
3)	Drain Plug Gasket***	Stainless Steel	AISI316L	SUS316L
)	Drain Plug***	Stainless Steel	AISI303	SUS303

^{*} Equivalent ** Shown on reverse *** Option Replacement kits available: (M) maintenance parts, (R) repair parts, (F) float

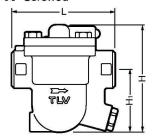


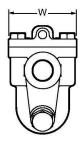


Consulting & Engineering Service

Dimensions

J3S-X Screwed



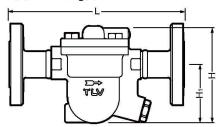


J3S-X Screwed*

000-V Ociewed.					(in)
Size	L	Н	H₁	W	Weight (lb)
1/2		4 11/16	3		5.5
3/4	43/4	4 716	2 1/8	31/8	5.7
1		5	3		6.2

^{*} NPT, other standards available

J3S-X Flanged

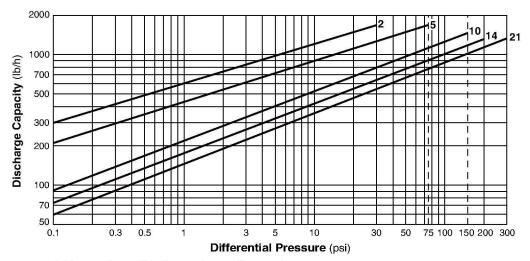


J3S-X Flanged

USS-X Flanged (In						
Size	Connects to	Н	Ητ	Weight*		
	150RF	300RF	Ω	П	(lb)	
1/2	7 11/16	7 11/16			8.4	
3/4	8 7/16	8 7/16	4 11/16	3	11	
1	91/4	91/4			12	

Other standards available, but length and weight may vary

Discharge Capacity



- 1. Line numbers within the graph are orifice numbers.
- 2. Differential pressure is the difference between the inlet and outlet pressure of the trap.
- 3. Capacities are based on continuous discharge of condensate 11°F below saturated steam temperature.
- 4. Recommended safety factor: at least 1.5.

CAUTION

Do not use traps under conditions that exceed maximum differential pressure, as condensate backup will occur!



DO NOT DISASSEMBLE OR REMOVE THIS PRODUCT WHILE IT IS UNDER PRESSURE.

Allow internal pressure of this product to equal atmospheric pressure and its surface to cool to room temperature before disassembling or removing. Failure to do so could cause burns or other injury. READ INSTRUCTION MANUAL CAREFULLY.

TLM: CORPORATION

13901 South Lakes Drive, Charlotte, NC 28273-6790

Phone: 704-597-9070 Fax: 704-583-1610 E-mail: tlv@tlvengineering.com

For Technical Service 1-800 "TLV TRAP"



Manufacturer









^{*} Weight is for Class 300 RF