Mark 75PTP Series

Piston Operated Wafer Style Control Valves

The Mark 75PTP is a Mark 75 wafer style control valve with an 80mm (1" - 2") Stainless Steel Piston Actuator. The Gemu cPOS Smart Positioner is standard and required for control applications. For on/off service, the valve may supplied without a positioner. JVCV Should be used for sizing selection.

CAPACITY

The Mark 75PTP provides great capacity in a compact wafer style body. A 2" Mark 75PTP provides 72 Cv (62 Kv). (Refer to Cv Capacity Charts for information concerning all line sizes).

EASE OF MAINTENANCE

The Mark 75PTP features a 'T' slot design connection to the disc. This connection allows for quick and easy reversing of functions. Instead of having to go into the actuator to change action, all that is needed in a Mark 75PTP is to rotate the seats 180°. With this simple rotation, the valve can go from reverse acting to direct acting (or vice versa).

The stroke length of the Mark 75PTP is a slightly longer stroke than standard sliding gate valves. This longer stroke enables better turndown. Combined with the capacity of the Mark 75PTP, the increased turndown makes for a great control valve.



SPECIFICATIONS

Sizes: 1" (DN25), 1-1/2" (DN40), 2" (DN50) Body Materials

 A105 CS barstock or SA-479 Bar 316/316L SS barstock

Body Seals:

 Jorlon plate/body gasket, PTFE spring loaded teflon v-ring packing

Trim Material

316 Stainless Steel

Seat Materials

Jorcote/316SS – standard

Shut Off: Class IV

End Connections: ANSI 150/300 WAFER

Yoke Materials

Ductile Iron (1" - 2")

NAMUR Cast Iron

Actuator Case Material: Stainless Steel Packing Material

Spring loaded Teflon V-Ring to 500°F (260°C)

Grafoil above 500°F (260°C)

Maximum Pressure Drop: 125 psi with standard

Piston Actuator and Spring

Ranges: 12.7-14.7 psi for 1", 12.7-16.7 psi for 1-1/2",

12.7-19.1 psi for 2"
* positioner required

Action

Direct (ATC)

Reverse (ATO)

Actuator

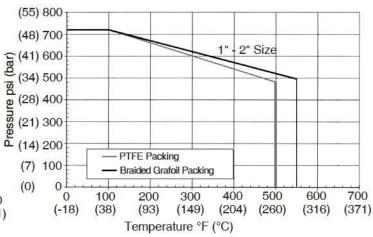
Direct mount pneumatic piston
 Turndown Ratio Capability: 100:1

PRESSURE/TEMPERATURE CHART

Carbon Steel

(55)800(48)7002" Size (41) 600 (34) 500 (28 400 (21) 300 (14) 200 (41) 600 PTFE Packing (7) 100 Braided Grafoil Packing (0)0 200 300 400 100 500 600 (260)(-18)(38)(93)(149) (204) (316)(371)Temperature °F (°C)

Stainless Steel



CV/KV VS TRAVEL - LINEAR

Cv (Kv)	Flow Characteristics	10%	20%	30%	40%	50%	60%	70%	80%	90%	100%
9.5 (8,2)	Linear	0.95	1.90	2.85	3.8	4.75	5.70	6.65	7.60	8.55	9.5
33 (28)	Linear	3.3	6.6	9.9	13.2	16.5	19.8	23.1	26.4	29.7	33
38 (33)	Linear	3.8	7.6	11.4	15.2	19.0	22.8	26.6	30.4	34.2	38
72 (62)	Linear	7.2	14.4	21.6	28.8	36.0	43.2	50.4	57.6	64.8	72

Cv vs Travel curves represent projected performance based on file data. Actual results may vary from system to system.

Cv (Kv) VALUES

Size	DN	Linear Cv	Linear Kv
1"	DN25	9.5	8,2
1-1/2"	DN40	33	28
0.11	DNIEG	38	33
2"	DN50	72	62

CF = Consult Factory for Equal Percentage Requirements

MAXIMUM A RATINGS, PSI (BAR) WITH POSITIONER

Size	Actuator	Teflon	Jorcote
1"-2"	35M	175 (12,1)	200 (13,8)

Note: 25 psi (1,7 bar) air supply for ATC, 45 psi (3,1 bar) for ATO (35 min, 45 max)

SLIDING GATE FEATURES & BENEFITS

Jordan Valve's Sliding Gate Seats

Installed in the widest range of gas, chemical and steam applications the world over, our pressure regulators, temperature regulators and control valves have been providing the following benefits for over fifty years.

Shorter stroke length than globe or cage designs

- Provides faster response to input signal changes
- · Significantly extends packing and diaphragm life
- Allows for more compact valve/actuator assembly

Straight-through flow

- Significantly reduces turbulence, thereby reducing noise and erosion
- Markedly increases rangeability associated with "flow to open" and "flow to close" designs
- Eliminate valve "chatter" commonly observed when valve is partially open

Ease of maintenance


- During seat/Cv change (seats are not screwed or pressed in body)
- · Attributable to lightweight, compact design
- Fewer trim components



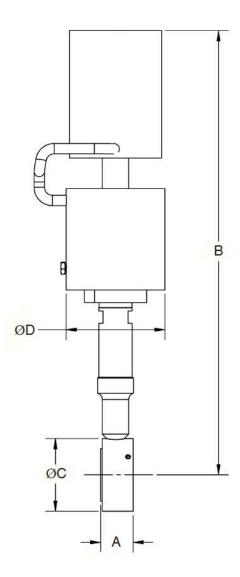
Features

- Easy installation between flanges with wafer body
- High flow rates
- · Self cleaning, self lapping seats
- Reduced noise compared to conventional globe/ cage valves
- More resistant to cavitation / flashing with straight through, wafer design

1" THRU 2" MARK 75PTP SERIES WITH OPTIONAL 4" STEM EXTENSION



DIMENSIONS - MK75PTP



INCHES

Valve Size		Dimensio	ns, Inches	
valve Size	Α	В	С	D
1"	1.24	16.86	2.75	3.75
1-1/2"	1.30	17.34	3.24	3.75
2"	1.69	17.56	3.97	3.75

ORDERING SCHEMATIC MARK 75PTP

Model No Size Body Mat'l	1 2	3 4 5 6	7 8 9 10	11 12 13	

	Model	
75PTP	Standard	

	Size	
100	1"	
150	1-1/2"	
200	2"	

	Body Material
CB	Carbon Steel Bar
SB	Stainless Steel Bar

1 & 2	End Connections	
I 3	150# / 300# IFE	

3 & 4	Trim	
G6	TFE / 316 5 IN	
ZZ	Non-Standard	

5 & 6	Seat	S	
	Material		Cv
W	316 / JOR	4	1.6
		6	4.4
		7	6.4
		8	9.5
		Α	33
		В	38
		E	72
ZZ	Non-Standard		

Consult factory for equal percentage requirements

7 & 8	Range			
	7	5PTP		
	Range	Actuator		
	***	B4	4 - 20 mA	
		B9	0 - 10V	
ZZ	Non-Standard			

9 & 10	Actuator	
B7	80mm Piston	
ZZ	Non - Standard	

11 & 12	Action	
ØD	Air-to-Close	
ØR	Air-to-Open	

13	PED Compliance	
Ø	Not Required	
F	CE Category 1	
Z	Non-Standard	

