COMPACT ENERGY METER Heating Model P/N 4440 Heating / Cooling Model P/N 4450

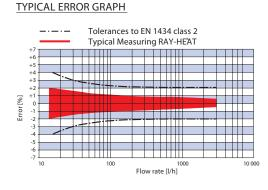


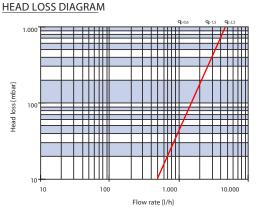
APPLICATIONS

- Heating Systems
- Cooling Systems
- Solar Systems
- Ground Source Heat Pumps
- Co-Generation
- Heat Reclaim Systems

FEATURES

- Fully electronic compact heat meter or compact cooling & heat meter for recording energy and volume data
- Highly accurate recording of heating or cooling & heating energy at temperatures up to 195 °F
- Can be mounted horizontally or vertically
- Lithium battery guarantees a longer life than calibration interval
- Single-line, 7-digit LCD display for easy meter reading
- Pulse Output for Energy or Flow
- ¾" Union Connections



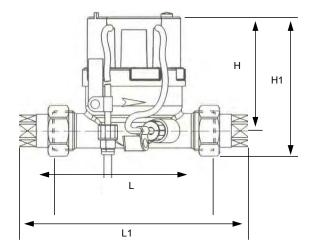




TECHNICAL DATA for Flow Meter

Flow	Maximum GPM	22
rate	Nominal Flow GPM	11
ranges	Minimum GPM	0.11
Head loss at 11 gal/min	PSI	3.5
Starting flows	GPM	0.026
Operating pressure	Maximum PSI	150
Installation	Mounting Position	Any
Weight	LB.	2.18

DIMENSIONS		
L	5.12"	
L1	10.20"	
Н	2.96"	
H1	3.94"	



TECHNICAL DATA FOR CALCULATOR

	Ambient class		EN 1434 class C	
Basic	Protection class		IP 54	
features	Туре		Compact heat meter to EN 1434	
	metrological class		Dynamics qp/qi100:1 class 2	
Display	Display indication		LCD, 7-digit	
	Unit		MWh - kWh - GJ - MJ - kW - m3/h - l/h - m3- l	
	Total values		9 999 999 - 999 999,9 - 99 999,99 - 9 999,999	
	Values displayed		power - energy - flow rate - temperature	
Temperature- Input	Temperature sensor type		Pt 500 / 2-wire	
	Measuring cycle	T s	32	
	Absolute temperature measurement range	°F	32302	
	Max. frequency	Hz	ca. 4	
	Max. input voltage	V	30	
Volume - /	Max. input current	mA	100	
energy-	Max. voltage drop at active			
pulse	output	V/mA	2/27	
Open Collector	Max. current through inactive output	μA/V	5/30	
(high current	Max. reverse voltage without			
sink)	destroying outputs	V	6	
	Pulse duration	ms	125	
	Min. Pukse breakpause	ms	125	
Supply-	Operating voltage	UN VDC	3,0 (lithium battery)	
voltage	Nominal power	ΡΝ μΨ	30	

EXAMPLE

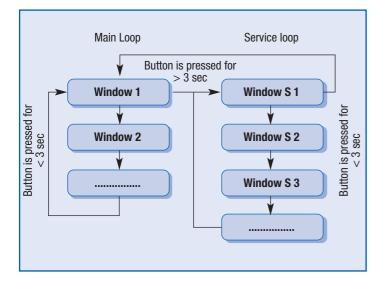
PULSE OUTPUT

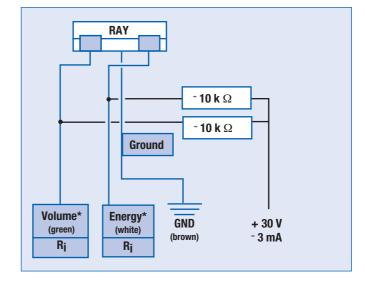
The outputs are open-collector circuits. The collector branch contains only 0 ohm resistance, i.e. there is no internal current limiting. If required, this must be provided externally by a collector resistor.

$$\begin{split} R_{i} &\geq 5 \text{ x } R_{V} \\ R_{V} &= \frac{U}{I} \qquad R_{V} = \frac{30 \text{ V}}{3 \text{ mA}} = 10 \text{ k } \Omega \end{split}$$

*Cooling & Heat Meter *EC= Energy cold (white) *EH= Energy heat (green)

OVERVIEW OF LOOPS





OPERATION

The integrator display has two loops.

Main loop

Service loop

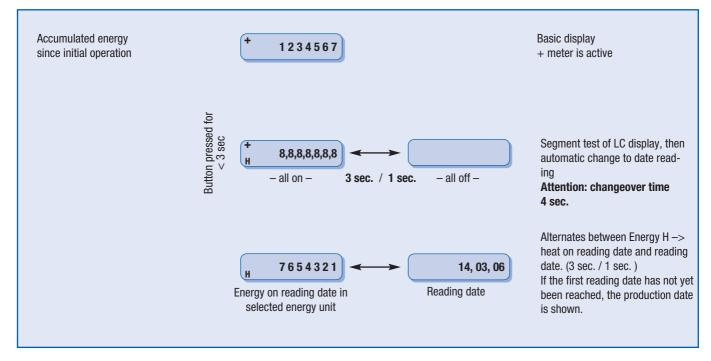
The main loop is configured to display the data for current energy and energy on reading date. The service loop displays the current data for flow rate, temperatures, power, volume and next reading date.

A button is mounted on the front panel of the meter. This can be pressed for a short or long time. A short press of the button (< 3 seconds) switches to the next display within a loop and a long press (> 3 seconds) switches between the display loops.

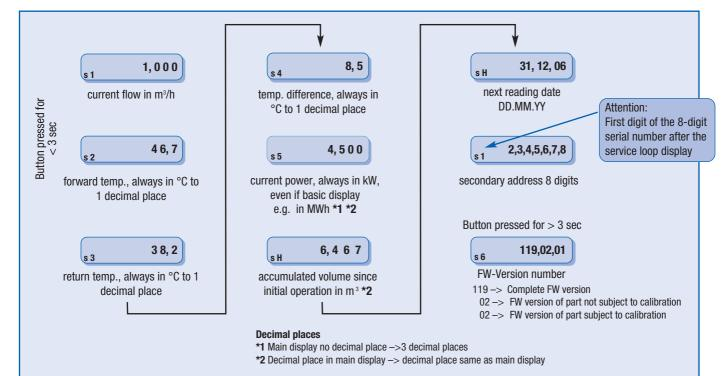
Note

The LC display has a power save mode, which is activated by pressing a button. The display switches off automatically and changes to the power save mode if the button is not pressed for 5 minutes.

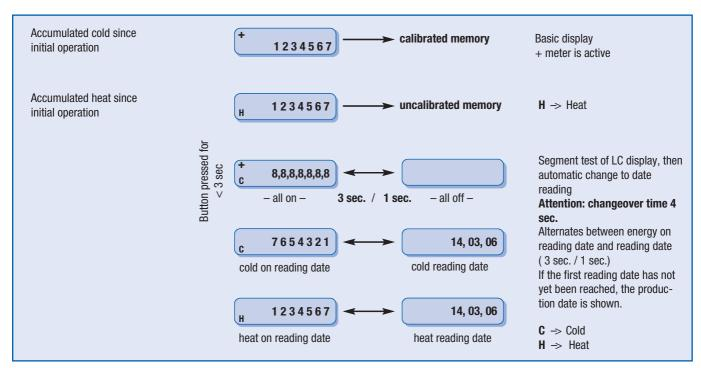
HEAT METER



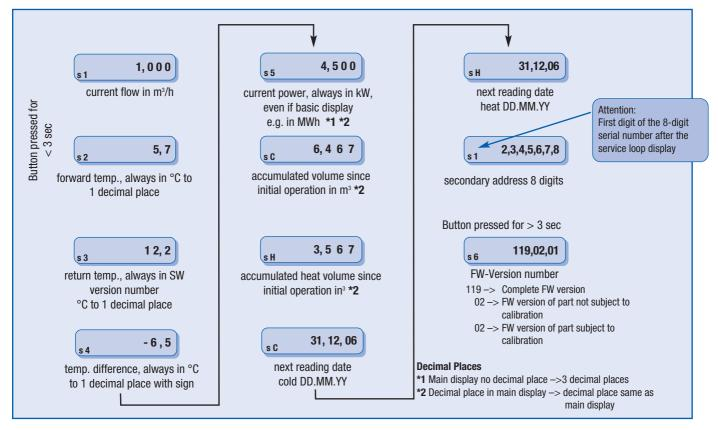
SERVICE LOOP



COOLING & HEAT METER



SERVICE LOOP





ISTEC CORPORATION 5 Park Lake Road, Sparta, NJ 07871 973 383 9888 (Phone) 973 383 9088 (Fax) Email: sales@istec-corp.com Web: www.istec-corp.com