





DURABILITY

INNOVATION









## **Super Duty**

Tiger takes pride in building a perfectly matched mowing system to go with the tractor of your choice. Experience the super duty series, it is designed to give you a powerful mower with a lighter weight cutting head that gives more stability, matching up perfectly with a 85 to 115 HP utility tractor. The robust 4 3/4" cutting shaft works great for mowing grass and light brush.



63" Flail with standard cut knives



75" Flail with standard cut knives Available in 63"and 75" sizes



Standard Cut
Grass and light brush



**Smooth Cut Grass only** 



90"rear flail with standard cut knives Available in 75", 90" and 96" sizes

## Extreme Duty

Explore Tiger's extreme duty mowers, built for heavier use with an extra tough skin along with a large 6" diameter cutting shaft. The increased size and horsepower of a mid ranged tractor (110 to 155HP) is recommended to take full advantage of the extreme duty series.



60" side flail with standard cut knives



75"side flail with standard cut knives Available in 60", 75" and 90" sizes



Standard Cut
Grass and light brush



Smooth Cut Grass only



96" rear flail with standard cut knives Available in 60", 75", 90", 96" and 102"



## Twin Mowers





**TWIN ROTARY** 





**TWIN FLAIL** 

## Rear Side Shift Flail



HYDRAULICALLY DRIVEN
REAR SIDE SHIFT FLAIL
HYDRAULICALLY SHIFTS TO THE
RIGHT 31"

**Available in Super Duty Only** 

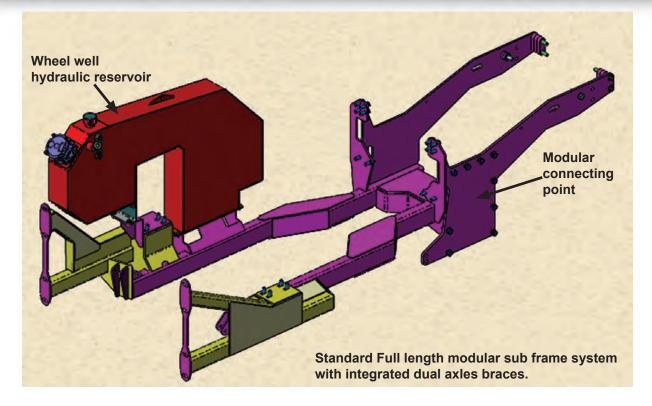
PTO DRIVEN
REAR SIDE SHIFT FLAIL
HYDRAULICALLY SHIFTS TO THE
RIGHT 23"

Available in Super Duty and Extreme Duty

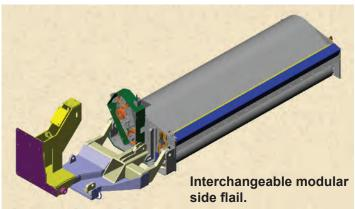


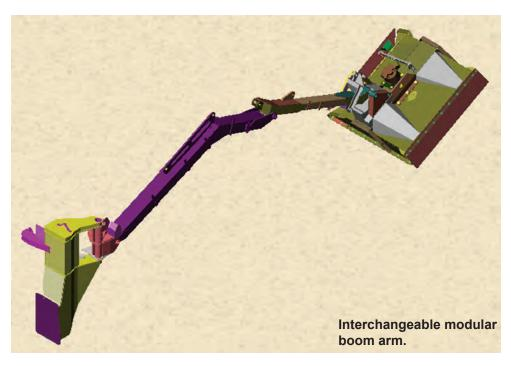


## <u> Modular Frame</u>



Tiger has redesigned the mounting frame for several of our tractor assemblies in a new modular format. This unique design builds additional strength into the tractor framing system while providing interchangeability. Maximize your mowing potential with a Tiger modular frame, making the change from a side mower to a boom or from a boom to a side. Increase in flexibility and now more mowing options are just a few of the reasons why Tiger's new modular frame is a must for your next tractor mowing system.



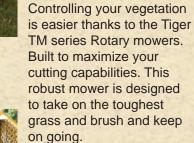






# Rotary Heads













# rsk



Ultimate performance and a premium cut, that describes Tiger's TSR series Rotary mower. Refined and built from lighter, stronger steel with a multi layer top deck, the TSR mower has no catch points for grass or debris build up giving you a better, cleaner cut every time.



### Rear 60" TSR





## **Options**



CABLE CONTROLS

Mower control lift system.



**COOLING FAN** 

Keep your hydraulics running cool with an optional cooling fan. Standard for Twin Rotary.



**PUMP/GRILL GUARD** 

Additional protection with pump or grill guard.



**TAIL WHEEL** 

Second rear caster wheel available for twin rotary.



#### **DEFLECTOR SHIELD**

Optional front shield for flail to give additional protection from flying debris.

## Common Features



**COMBO DRAFT BEAM** 

No Cable, No Chains. Direct connect cylinders. Fast and efficient.



**BRAKE VALVE** 

Brake valve stops the cutter head in less than 7 seconds.



TRAVEL LOCK

Manual Lock for Flail. Electro-hydraulic for Rotary.

### **Dealer Info:**

Tiger Corporation 3301 N Louise Ave. Sioux Falls, SD 57107 800-843-6849

www.tigermowers.com

An Alamo Group Company

Contact Tiger Corporation for tractor compatibility requirements.

Specifications are subject to change without notice.

Optional equipment may be shown. One Year Limited Warranty on all products.

