

TEL-TRU MANUFACTURING COMPANY RTD TEMPERATURE TRANSMITTER MODEL TT111



PRODUCT FEATURES:

- High Accuracy (±0.1%)
- 2-wire loop powered 4-20mA output
- Linearized output to temperature •
- Input RTD Pt100 with 3-wire compensation •
- Analog design, potentiometer adjustable .
- Factory calibrated fixed ranges •
- Metal housing
- Fits standard connection heads

SPECIFICATIONS:

@Vnom = 24VDC, T.ambient = 25°C, Span nom. = 100°C

Pt100, 3-wire, α = 0.00385, DIN EN 60751

4-20 mA loop powered, linear to temperature

±0.01% FS

12-32 VDC, polarity protected

0.02%/V

±0.01% FS/°C

±0.01% FS/°C

±0.05% FS/vear

0.8 mA

500 ohm max

0.1% FS (includes effects of linearity, hysteresis and repeatability)

20-turn potentiometer. ±10% for zero and span

Rmax. = [Vsupply - 9VDC] / 20mA

Over-scale limit (27.0 mA) or Under-scale limit (2.2 mA)

30 seconds

-40°C.....80°C (-40°F...176°F) -40°C.....80°C (-40°F...176°F) Die Cast Zinc, Enamel Painted 1.82" dia. x 1.15" H.

Information furnished by Tel-Tru is believed to be accurate and reliable. However, no responsibility is assumed by Tel-Tru for its use. Specifications subject to change without notice


DESCRIPTION:

The TT111 Series analog 2-wire, or loop powered, temperature transmitters offer the most effective price/performance ratio in the industry. Factory calibrated for fixed range, they provide a 4-20mA output linearized to temperature for Pt100. The wide temperature range makes the TT111 an excellent choice for temperature signal transmission.

Precision 20-turn potentiometers allow fine adjustment of ZERO and SPAN. TT111 transmitters are high quality, very accurate, completely linearized and fit into industry standard connection heads.

DIMENSIONS:





Input	Temperature Ranges		Code
Pt100 3-wire (A)	C°	F°	
•	-50/+50	(-58/+122)	73
•	0/+50	(32/+122)	75
•	0/+100	(32/+212)	76
•	0/+200	(32/+392)	78
•	0/+300	(32/+572)	80
•	0/+400	(32/+752)	81
•	0/+600	(32/+1112)	CW

*Custom ranges available - 10 piece min/range Contact factory with specific range requirement

HOW TO ORDER:

Model	Input Code	Range Code	
TT111	А	76	

Ex.: Connection Head Type Fixed Range RTD Temperature Transmitter, Type Pt100, 0/+100°C (32/+212°F)





Input: Output:

Linearization: **Power Supply:** Supply Effect:

Zero Drift:

Span Drift:

Long Term Drift:

Excitation Current RTD:

Sensor Lead Resistance RTD:

Accuracy:

Span/Zero Adjustment:

Maximum Loop Resistance:

Open Circuit Detection:

Warmup:
Ambient Operating Temperature:
Storage Temperature:
Housing Material:
Housing Dimensions:



TEL-TRU MANUFACTURING COMPANY **RTD TEMPERATURE TRANSMITTER** MODEL TT211

PRODUCT FEATURES:

2-wire loop powered 4-20mA output

Input RTD Pt100 with 3-wire compensation

Analog design, potentiometer adjustable

T.ambient = 25°C, Span nom. = 100°C

4-20 mA loop powered, linear to temperature

Pt100, 3-wire, α=0.00385, DIN EN 60751

Linearized output to temperature

Factory calibrated fixed ranges

SPECIFICATIONS:

12-32 VDC, polarity protected

0.1% FS (includes effects of linearity, hysteresis and repeatability)

Rmax. = [Vsupply - 9VDC] / 20mA

High Accuracy (±0.1%)

DIN Rail-Mounted

@Vnom = 24VDC.

±0.01% FS

0.02%/V

0.8 mA

±0.01% FS/°C

±0.01% FS/°C

±0.05% FS/year

500 ohms max.

20-turn potentiometer, ±10% for zero and span

Over-scale limit : 27.0mA, Under-scale limit · 2 2mA

.

.

•



Input: **Output:** Linearization: **Power Supply:** Supply Effect: Zero Drift: Span Drift: Long Term Drift: **Excitation Current RTD:** Sensor Lead Resistance: Accuracy:

Span/Zero Adjustment:

Maximum Loop Resistance: **Open Circuit Detection:**

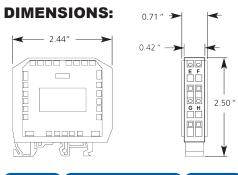
Warmup:	30 seconds
Ambient Operating Temperature:	-40°C80°C (-40°F176°F)
Storage Temperature:	-40°C80°C (-40°F176°F)
DIN Rail:	DIN 46277
Housing Material:	Polyamide
Housing Dimensions:	2.44" W x 2.50" H x 0.71" D

Information furnished by Tel-Tru is believed to be accurate and reliable. However, no responsibility is assumed by Tel-Tru for its use. Specifications subject to change without notice

DESCRIPTION:

The TT211 Series analog 2-wire, or loop powered, temperature transmitters offer the most effective price/performance ratio in the industry. Factory calibrated for fixed range, they provide a 4-20mA output linearized to temperature for Pt100. The wide temperature range makes the TT211 an excellent choice for temperature signal transmission.

Precision 20-turn potentiometers allow fine adjustment of ZERO and SPAN. TT211 transmitters are high quality, very accurate and feature completely linearized output to temperature. They are DIN railmounted conforming to DIN standard 46277 package which is very compact.



Input	Temperature Ranges		Code
Pt100 3-wire (A)	C°	F°	
•	-50/+50	(-58/+122)	73
•	0/+50	(32/+122)	75
•	0/+100	(32/+212)	76
•	0/+200	(32/+392)	78
•	0/+300	(32/+572)	80
•	0/+400	(32/+752)	81
•	0/+600	(32/+1112)	CW
•	0/+800	(32/+1472)	СХ

*Custom ranges available - 10 piece min/range Contact factory with specific range requirement

HOW TO ORDER:

Model	Input Code	Range Code	
TT211	А	80	

Ex.: DIN Rail-mounted Fixed Range RTD Temperature Transmitter, Type Pt100, 0/+300°C (32/+572°F)

www.teltru.com

Since World-Class Instruments 1916 TT21111



TEL-TRU MANUFACTURING COMPANY

THERMOCOUPLE TEMPERATURE TRANSMITTER MODEL TT112

Input:

Output:

Linearization:

Power Supply:

Supply Effect:

Accuracy:

Warmup:

Temperature Drift

(including cold junction drift):

Sensor Lead Resistance:

Span/Zero Adjustment:

Storage Temperature:

Housing Dimensions:

Housing Material:

Maximum Loop Resistance:

PRODUCT FEATURES:

- 2-wire loop powered 4-20mA output
- Linearized output to voltage
- Input T/C with cold junction compensation
- Analog design, potentiometer adjustable
- Factory calibrated fixed ranges
- Metal housing

•

Fits standard connection heads

SPECIFICATIONS:

@Vnom = 24VDC, T.ambient = 25°C, Span nom. = 100°C

T/C type J, K , T or E 4-20 mA loop powered, Linear to mV, not to temperature 12-32VDC, polarity protected 0.02%/V Zero Drift: ±0.01% FS/°C Span Drift: ±0.01% FS/°C 10K ohms max. 0.15% FS (includes effects of linearity, hysteresis and repeatability) 20-turn potentiometer, ±10% for zero and span Rmax. = [Vsupply - 9VDC] / 20mA 30 seconds Ambient Operating Temperature: -40°C.....80°C (-40°F...176°F) -40°C.....80°C (-40°F...176°F) Die Cast Zinc, Enamel Painted

1.82" dia. x 1.15" H

Information furnished by Tel-Tru is believed to be accurate and reliable. However, no responsibility is assumed by Tel-Tru for its use. Specifications subject to change without notice.

DESCRIPTION:

The TT112 loop powered transmitter receives and measures signals from thermocouples and sends an output current of 4-20 mA which is directly proportional to the thermocouple millivolt input. A TT112 transmitter is available for thermocouple sensor types J, K, T, or E.

The wide temperature range makes the TT112 an excellent choice for temperature signal transmission. It is factory calibrated and designed for highest performance and lowest cost.

Precision 20-turn potentiometers allow fine adjustment of ZERO and SPAN. TT112 units fit into industry standard connection heads.

DIMENSIONS:



1.15″
0.75 ″

	Input		Temperature Ranges		Code	
J	Κ	Т	Е	C°	F°	
•		•	•	0/+100	(32/+212)	76
•	•	•	•	0/+200	(32/+392)	78
•	•	•	•	0/+300	(32/+572)	80
•	•	•	•	0/+400	(32/+752)	81
•	•		•	0/+600	(32/+1112)	CW
•	•			0/+800	(32/+1472)	СХ
	•			0/+1000	(32/+1182)	CY
	•			0/+1200	(32/+2192)	CZ

*Custom ranges available - 10 piece min/range Contact factory with specific range requirement

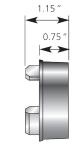
CUSTOM BUILDER:

Model	Input Code	Range Code
TT112	J	78

Ex.: Connection Head Type Fixed Range Thermocouple Temperature Transmitter, Type J, 0/+200°C (32/+392°F)

www.teltru.com

World-Class Instruments Since 1916





TEL-TRU MANUFACTURING COMPANY

THERMOCOUPLE TEMPERATURE TRANSMITTER MODEL TT212

PRODUCT FEATURES:

- 2-wire loop powered 4-20mA output
- Linearized output to voltage
- Input T/C with cold junction compensation
- Analog design, potentiometer adjustable
- Factory calibrated fixed ranges
- **DIN Rail-Mounted**

SPECIFICATIONS:

@Vnom = 24VDC, T.ambient = 25°C, Span nom. = 100°C

T/C type J, K, T, or E 4-20 mA loop powered Linear to mV, not to temperature 12-32 VDC, polarity protected 0.02%/V

Zero Drift: ±0.01% FS/°C Span Drift: ±0.01% FS/°C

10K ohm max.

0.15% FS (includes effects of linearity, hysteresis and repeatability)

20-turn potentiometer, ±10% for zero and span

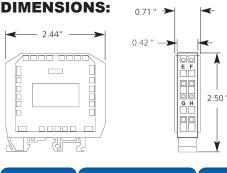
Rmax. = [Vsupply - 9VDC] / 20mA 30 seconds

DESCRIPTION:

The TT212 loop powered transmitter recieves and measures signals from thermocouples and sends an output current of 4-20mA which is directly proportional to the thermocouple millivolt input. A TT212 transmitter is available for thermocouple sensor types J, K, T, or E.

The wide temperature range make the TT212 an excellent choice for temperature signal transmission. It is factory calibrated for fixed range and designed for highest performance and lowest cost.

Precision 20-turn potentiometers allow fine adjustment of ZERO and SPAN. TT212 is DIN rail-mounted conforming to DIN standard 46277 package which is very compact.



	Input		Temperature Ranges		Code	
J	Κ	Т	Е	C°	F°	
•		•	•	0/+100	(32/+212)	76
•	•	•	•	0/+200	(32/+392)	78
•	•	•	•	0/+300	(32/+572)	80
•	•	•	•	0/+400	(32/+752)	81
•	•		•	0/+600	(32/+1112)	CW
•	•			0/+800	(32/+1472)	CX
	•			0/+1000	(32/+1182)	CY
	•			0/+1200	(32/+2192)	cz

*Custom ranges available - 10 piece min/range Contact factory with specific range requirement

HOW TO ORDER:

Model	Input Code	Range Code
TT212	J	76

Ex.: DIN Rail-mounted Fixed Range Thermocouple Temperature Transmitter, Type J, 0/+100°C (32/+212°F)

Linearization: **Power Supply:** Supply Effect: **Temperature Drift** (including cold junction drift): Sensor Lead Resistance: Accuracy: Span/Zero Adjustment: Maximum Loop Resistance:

Input:

Output:

Warmup: **Ambient Operating Temperature:** Storage Temperature: **DIN Rail: Housing Material: Housing Dimensions:**

Information furnished by Tel-Tru is believed to be accurate and reliable. However, no responsibility is assumed by Tel-Tru for its use. Specifications subject to change without notice



www.teltru.com

Since World-Class Instruments 1916

