
Claridge.



NEW CONSTRUCTION & RENOVATION



2020 CATALOG



FOR OVER 70 YEARS, THE CLARIDGE NAME HAS BEEN SYNONYMOUS WITH QUALITY, SERVICE AND INNOVATION. Our products can be found in gleaming new offices, prestigious colleges and universities, respected hospitals and schools across the country. Claridge offers a complete set of solutions for the new world of work – no matter what type of work you do.

From the workplace to the classroom, the emphasis today is on performance, productivity, and a pleasing environment. Claridge visual display products and accessories offer unmatched performance and high style. A state-of-the-art production facility enables our skilled team to control quality at every step in the process. In addition to offering a broad selection of standard colors, surfaces and finishes, we can custom-craft most products to perfectly suit any space or task. Let our friendly and knowledgeable customer service staff help you create exactly what you need.

Contemporary business operates at a lightning pace, so we maintain a wide variety of standard product lines in stock for fast shipping and delivery. For custom product orders, Claridge Priority Response and On-Time Shipping provide a firm ship date.

We also conduct a number of "green" initiatives—from in-house recycling programs to using renewable resources and alternative materials—to reduce our environmental footprint and minimize exposure to harmful substances. We listen and react to our customers' needs and concerns.

At Claridge, we work to earn your trust and satisfaction from start to finish. That's the way we do business — today and always.

TABLE OF CONTENTS

- 4 Markerboards, Chalkboards and Tackboards -Series 1, 3, 4, 5, 8, 185
- 6 Aluminum trim detail applications
- 7 Glass Markerboards
- 7 Contemporary Lecture Cabinets
- 8 Horizontal Sliding systems

- 9 Vertical Sliding Systems
- 10 Marker Walls
- 11 Tack Walls
- 12 Bulletin Board Cabinets
- 13 Display Cases
- 15 Specification Information

THE WRITING SURFACE EXPERTS"

Claridge LCS³ Porcelain[™] and Claridge Glass are the global choice for visual display writing surfaces. These incredibly smooth and clean performing writing surfaces provide a great writing experience that will stand the test of time.

LCS³ Porcelain Markerboards


- Porcelain enamel steel markerboards provide a sustainable, ultra-smooth and lifetimewarranted surface that is scratch, stain and bacteria resistant
- Available in three colors, LCS³ can be used as a projection surface; accepts magnetic aids
- Specially formulated porcelain surface is fused to enameling grade steel in accordance with Performance Specifications established by the Porcelain Enamel Institute
- The resulting porcelain surface is GREENGUARD[™], Cradleto-Cradle[™] and SCS Indoor Advantage[™] certified

Markerboards are guaranteed to withstand the rigors of everyday use and offer superior writeability, eraseability and interactive performance.

Porcelain Chalkboard Surfaces


- Porcelain enamel steel chalkboard surface carries a Life of the Building writing surface warranty; available in three colors
- Writing surface has high resistance to impact damage, abrasion, scratching and fading
- Matte finish provides maximum contrast for heightened visibility; surface erases clean and retains minimal chalk dust

Porcelain chalkboards provide a super smooth writing surface that erases like magic and will not scratch, stain or fade.




MARKERBOARDS, CHALKBOARDS AND TACKBOARDS

Series 1



- · Perimeter trim is 1 1/2" wide.
- Type A units have screw through map rail at top; angle clips for bottom. Type CO and Combos – angle clips 2' on center top and bottom



· Perimeter trim is 1-1/4" wide.


- Type A units have screw-through map rail at top; angle clips for bottom.
 Type CO and Combos – angle clips, 2' on
- center, top and bottom.

Series 4



Perimeter trim is 5/8" wide.
Type A units have screw-through map rail at top; angle clips for bottom.
Type CO and Combos – angle clips, 2' on center, top and bottom.

Series 5



• Perimeter trim is 5/8" wide.

• Furnished with steel mounting clips at top and angle clips at bottom, 2' on center.

Features:

- · Porcelain enamel steel markerboards and chalkboards
- Claridge Cork, Fabricork, Designer Fabric, Hook-Fab, and Tan Nucork Tackboards
- · Satin anodize aluminum frame
- Maximum length, 16'0"; maximum height Type A and Type CO units - 4'0"
- · O.A. panel thickness approx. 1/2"
- · LCS3 Markerboards are GREENGUARD Certified


Options:

- · Color anodize or powder coat finish aluminum frames
- · Radius corners available, Series 4 units

Finished size of units is ¼" larger in height and width than sizes listed. If exact overall size is required, specify when ordering. Installation using 16A adhesive is recommended. Screws or wall anchors are not included. Freight class 70.

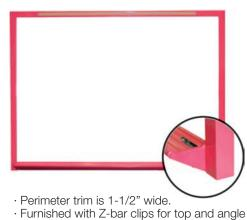
Visit claridgeproducts.com for CAD library and specifications.

Series 8



Perimeter trim is 5/16" wide.
Type A units have screw-through map rail at top; angle clips for bottom.
Type CO and Combos – angle clips, 2' on center, top and bottom.

Series 185



 Furnished with Z-bar clips for top and angle clips for bottom, 2' on center.
 Note: Necessary 12" square, 1/2" Duracore

blocking pads are furnished.

WRITING SURFACES:

LCS ³	 LCS³ Porcelain enamel steel Smooth, dry-erase porcelain surface for easy writing and clean erasing Porcelain surface can be used for projection
MLC	 MLC Synthetic dry-erase surface applied to hardboard Economical, non-magnetic, white melamine writing surface
NP ³	 NP³ Chalkboard Porcelain enamel steel Smooth surface insures unsurpassed chalking and erasing qualities
Glass	 Magnetic Glass 1/4" tempered glass Silky smooth surface writes easily, erases cleanly Virtually maintenance free

MARKERBOARDS: COLOR OPTIONS


100 White 101 Light Gray 102 Beige 1032 MLC LCS ³ LCS ³ LCS ³ White Melamine				1032 MLC White Melamine
--	--	--	--	----------------------------

NP³ CHALKBOARDS: COLOR OPTIONS

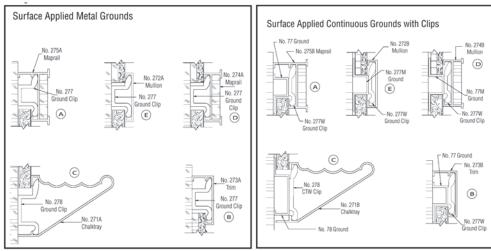


TACK SURFACES:

Claridge Cork, Tan Nucork, Fabricork, and Designer Fabric See claridgeproducts.com

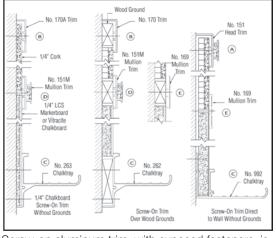


Snap-On Aluminum Trim Detail



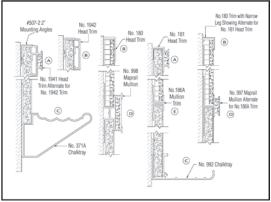
The most versatile of the field assembled trims, snap-on trim, with its wide face and no visible fasteners, adjusts to job conditions and joins in a neat, precision fit.

Screw-On Aluminum Trim Detail

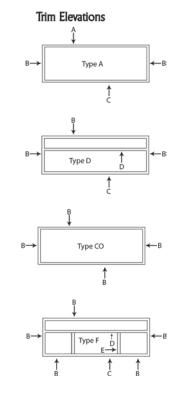


Screw-on aluminum trim, with exposed fasteners, is noted for ease of installation

Slip-On Aluminum Trim Detail



The narrow face of slip-on trim gives it a clean, low-profile appearance.



Divider Bars, Channel Trim & Angle Trim

DIVIDER BARS

803

803A

803F

804

160

161

162

Number	Opening	Face	Stock Lenths
803	1/4"	1/2"	12'6"
803A	1/2"	1/2"	12'6"
803F	1/2"	1"	12'6"

Divider bars weigh approximately 1/4 lb. per lin. ft. Shipped by motor freight. Use freight class 85.

CHANNEL TRIM

Number	Opening	Face	Stock Lenths
804	1/4"	1/2"	17'
1067	1/2"	5/8"	12'6" and 17'

Channel trim weighs approximately 1/4 lb. per lin. ft. 8' and 8'6" lengths can ship UPS or Fed Ex Ground. Balance of lengths will be shipped motor freight. Use freight class 85.


ANGLE TRIM

Number	Description	Stock Lenths
803	1" x 1" x 1/16" angle trim	12'6"
803A	1" x 1/2" x 1/6" angle trim	12'6"
803F	1" x 1" x 1/8" angel trim	12'6
	803 803A	803 1" x 1" x 1/16" angle trim 803A 1" x 1/2" x 1/6" angle trim

No. 160 and No. 161 angle trim weights approx. 1/4 lb. per lin. ft. No 162 weighs 1/3 lb.

Angle trim is shipped by motor freight. Use freight class 85.

Magnetic Glass Markerboards



Features:

- · 1/4" tempered low-iron glass dry-erase writing surface with steel back
- Eased corners and polished edges
- · Furnished with 4 rare earth magnets
- Choose brushed stainless edge grips for easy and attractive stand-off mounting (4 per board on sizes through 4x4; 4x6 & 4x8 have 6) or invisi-mount – no visible hardware
- Furnished in brilliant white if no color specified. 10 standard colors, 180 optional colors.

Mounting Options:

· 4 Rare Earth Magnets

- MGM glass markerboards include brushed stainless edge grips for stand-off mount
- MGMI glass markerboards have invisi-mount with no visible hardware for a "floating" appearance





Stand-Off Mount

Invisi-Mount

Contemporary Lecture Cabinets



Size	Wood and Finish
4' x 4'	Oak Natural
4' x 4'	Oak Medium
4' x 6'	Oak Natural
4" x 6"	Oak Medium
4" x 4"	Mahogany
4' x 6'	Mahogany
4' x 4'	Maple
4' x 6'	Maple
4' x 4'	Cherry
4' x 6'	Cherry
4' x 4'	Laminate
4' x 6'	Laminate
	4' x 4' 4' x 4' 4' x 6' 4" x 6" 4" x 4" 4' x 6' 4' x 4' 4' x 6' 4' x 4' 4' x 6' 4' x 4' 4' x 6' 4' x 4'

Features:

Options:

· Radius corners (except 518's); square corners optional

Accessory tray, markers and microfiber cloth are optional

- · White LCS³ low gloss porcelain enamel writing surface
- 1691 Quartz Designer Fabric bulletin board inside doors (other fabrics and colors optional)
- · Concealed hangers for easy and secure installation
- · Lecture units 3-3/4" deep

Accessories:

- · 1 white sketching pad
- 4 LCS markers and 1 eraser
- Display Rail with cork insert
- · Spring clip hooks for charts

Options:

- Matte White projection screen
- · Light
- · LCS inside doors in lieu of bulletin board
- · Laminate lecture units with square corners
- · Lock and Keys

Wood Finishes



Wood finish color samples are reproduced with reasonable accuracy. If match is critical call 800-434-4610 for actual sample. Custom match finishes optional.

HORIZONTAL SLIDING UNITS







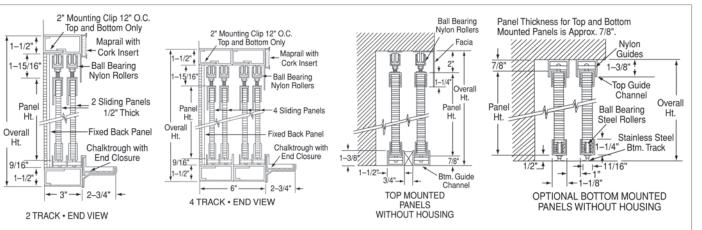
Horizontal Sliding Units are custom-built to meet custom needs, providing optimum display surfaces within easy reach for teaching, conferences and training.

Features:


- $\cdot\,$ Heavy-duty aluminum housing with satin anodize finish
- Sliding panels are top-suspended and glide easily over aluminum track
 on molded nylon rollers
- Nylon ball bearing rollers at top of unit and nylon guide rollers at bottom eliminate vibration and provide smooth, quiet operation
- Fixed back panel with 2, 3 or 4 sliding panels on 2, 3, or 4 tracks, offered in sizes up to 4' x 24'
- Sliding panels and back panel can be LCS markerboard or porcelain chalkboard, or Claridge Cork, Fabricork, Designer Fabric or Tan Nucork tackboard, Projection screen, or COM fabrics
- Component parts (sliding panels with track, guide channel, and hardware, but no housing) available

Number	Size (H x W)
HS46	4' x 6'
HS48	4' x 8'
HS410	4' x 10'
HS412	4" x 12"
HS414	4" x 14"
HS416	4' x 16'
HS420	4' x 20'
HS424	4' x 24'

2-track units weigh approx. 6 1/2 lbs. per sq. ft. 4-track units weigh 11 1/2 lbs. per sq. ft.



VERTICAL SLIDING UNITS







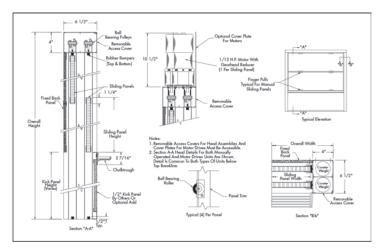
Vertical Sliding Units offer ideal visual communication solutions where large visual display surfaces are required but space is limited.

Features:

- Heavy-duty aluminum housing, trim and panel edging are extruded
 aluminum with satin anodize finish
- · Manually or Motor Operated Units
- Floor and wall mounted (panels on wall mounted units slide from sill or tray to top of unit; panels on floor mounted units slide from floor to top of unit)
- Balanced, lightweight panel construction provides needed rigidity and eliminates to and fro movement when panels are in use
- One, two or three 7/8" thick sliding panels (2-panel housing is 6-1/2" deep; face is 4")
- Back panel and sliding panels can be LCS markerboard or porcelain chalkboard, or Claridge Cork, Fabricork, Designer Fabric or Tan Nucork tackboard, Projection screen, or COM fabrics

Manually Operated Floor Mounted		Manually Operated Wall Mounted		Motor Operated Floor Mounted	
Number	Size (H x W)	Number	Size (H x W)	Number	Size (H x W)
410CS	10' x 4'	48CSW	8' x 4'	410M0	10' x 4'
510CS	10' x 5'	58CSW	8' x 5'	510M0	10' x 5'
610CS	10' x 6'	68CSW	8' x 6'	610M0	10' x 6'
810CS	10" x 8"	88CSW	8' x 8'	810M0	10' x 8'
1010CS	10" x 10"	108CSW	8' x 10'	1010M0	10' x 10'
1210CS	10' x 12'	128CSW	8' x 12'	1210M0	10' x 12'
1410CS	10' x 14'	148CSW	8' x 14'	1410M0	10' x 14'
1610CS	10' x 16'	168CSW	8' x 16'	1610M0	10' x 16'

Optional Kick Panel and optional Wireless remote control. Approved shop drawings required. Freight class 70.





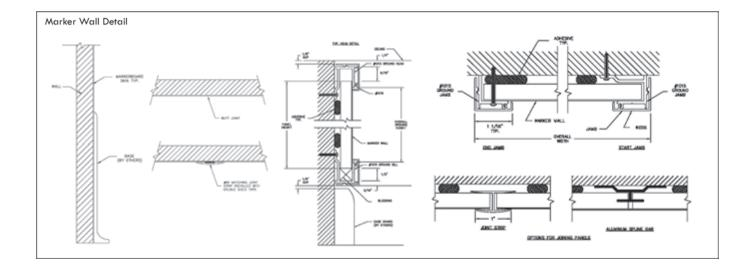


Marker Walls offer a room-size presentation surface designed for heavy use and multiple-format presentations.

Features:

- · Cover an entire wall, floor-to-ceiling
- · Utilize all available space
- · Panels butt together for a continuous writing surface
- · Low-gloss surface can be used for projection

When laminated panels are required, LCS, mounted on 7/16" MDF, has matched joints and can be joined with steel spline joints for smooth alignment. For a more finished look use No. 1016 perimeter trim.





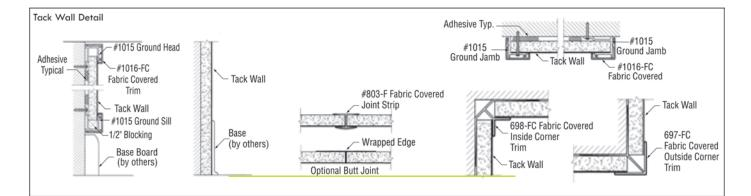


Edge-wrapped panels of either Fabricork or Designer Fabric butt together to cover an entire wall or work space, floor-to-ceiling.


Features:

- · Choose from Fabricork and Designer Fabric colors
- · Ideal for offices, board rooms, conference rooms, etc.
- · Edge-wrapped panels can be custommade to fit existing walls

Where trim is required, fabric covered H-bars, fabric covered trim and fabric covered inside and outside corners are also available.




Claridge Cork




Claridge Cork is environmentally friendly, burlap backed cork made from pure natural ingredients. Smooth, durable suede-like surface is soil resistant and dimensionally stable; tacks insert easily and are gripped firmly.

Fabricork



Fabricork, in 4 distinct patterns – Viewpoint, Esquire, Linden, and Belair, is available in a wide range of colors. Superior in style and performance, Fabricork is longlasting and easy to clean.

Designer Series



Designer Series fabrics (Guilford® FR701 pattern) provide tack surfaces with classic appeal, ideal in any environment. Durable, easy to clean, and sustainable, Designer Series fabrics are made from 100% recycled polyester.

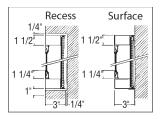
Tan Nucork



Tan Nucork is a premium grade, fine grain natural tan composition cork. Nucork is dimensionally stable and has uniform density and particle size.

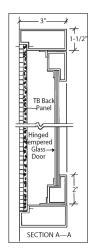
Contemporary Series Bulletin Board Cabinet





Large Contemporary Series Bulletin Board Cabinet





Features:

- 1-1/2" x 3" rectangular aluminum perimeter trim, satin anodize finish; inside depth 1-3/4"
- Tackable back panels can be Claridge cork, Fabricork, Designer Fabric, Hook-Fab or Tan Nucork (grooved directory back panels optional)
- · 3/16" tempered glass doors with flat key tumbler locks
- Hinged door cabinets have continuous piano hinges; sliding door units, ground-in finger pulls
- · Surface mounted units equipped with Z-bar hangers
- Available with header panel

Options:

- Light
- · Weatherproofing (hinged door only)
- · Recessed installation
- · Medium or dark bronze anodizeor powder coat finish

Size (H x W)	Weight Ibs.
3' x 2'	42
3' x 4'	72
4' x 4'	96
4' x 6'	144
4' x 8'	256
4' x 10'	320
4' x 12'	384
	3' x 2' 3' x 4' 4' x 4' 4' x 6' 4' x 8' 4' x 10'

Note: 3' x 2' cabinet has one door; 3' x 4' through 4' x 6' have two; and

4' x 8' through 4' x 12' have three.

Features:

- · Heavy-gauge rectangular aluminum, satin anodize finish
- · Tempered glass doors hung on piano hinges, flat key tumbler locks
- · Mitered corners reinforced for rigidity
- Tackable back panels in Claridge Cork, Fabricork, Hook-Fab, Designer Fabric or Tan Nucork
- · Angle hangers furnished top and bottom
- · 3" housing 1-3/4" I.D.; 4" 2-3/4" I.D.

Options:

- · 1-1/2" x 3" or 1-3/4" x 4" housing
- · Surface or Recess installation
- · Light (4" cabinets only)

· Med. or Dk. Bronze Anodize; Powder Coat Finish

Number	Size (H x W)	Weight Ibs.
2153	5' x 3'	180
2156	5' x 6'	300
2164	6' x 4'	250
2168	6' x 8'	500

Note: Note: 3' and 4' widths have one door; 6' and 8' cabinets have two. Specify depth - 3" or 4", recess or surface installation (if recess installation, provide finished opening measurements), and type and color for back panel.

Imperial Series Bulletin & Directory Board Cabinet Features:

HARRISON HIGH SCHOOL

3/16"	tempered	sliding	glass	doors;
tumbl	er lock			

· 3 1/4" O.A.; inside depth 1 1/2"
· 6" translucent plexiglass header panel

Header	No Header	Size (H x W)	Weight Ibs.
300	294	36" x 48"	80
302	296	36" x 72"	120
303	297	48" x 60"	135
304	298	48" x 72"	160

No.310 Bulletin Board Cabinet

Features:

- 3 1/4" perimeter; inside depth 1 1/4"
- Sliding glass door shoe, channel and track are heavy-gauge extruded aluminum, bronze finish

Number	Size (H x W)	Weight Ibs.
310	36" x 48"	78
310A	36" x 60"	98
310B	36" x 72"	118
310C	48" x 60"	130
310D	48" x 72"	156

370 Recessed Display Case



Sliding Hinged

372H

373H

374H

375H

376H

378H

shown. Freight Class 125.

Door

372

373

374

375

376

378

Pair of Doors

1

1

2

2

3

3

5 lbs. per sq. ft. for OA case size to weight

*For weight of unit with wood box, add approx.

4' x 4'

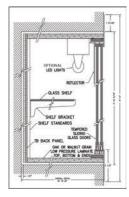
4' x 6'

4' x 8'

4' x 10'

4' x 12'

4' x 16'



Features:

Weight Ibs.

135

204

272

340

408

544

- · Display case fronts are built using satin anodize aluminum
- Tackable back panels in Claridge Cork, Fabricork, Designer Fabric and Hook-Fab, or oak or walnut grain low pressure laminate
- · 3/16" tempered glass sliding doors with lock and key
- Three 6-, 8-, 10-, or 12-inch wide glass shelves with standards and brackets

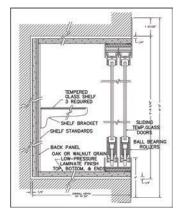
Options:

- Wood box specify depth up to 24" (16" furnished if depth not specified) and finsh – oak or walnut grain low-pressure laminate
- Lights
- Medium or Dark Bronze anodize or Powder Coat finish in lieu of satin anodize
- · Hinged doors in lieu of sliding
- Radius front design optional

Masonry opening size for 370 and 390 cases is 3 11/16" smaller in both heeight and width than O.A. case size.

390 Large Door Recessed Display Case





Features:

- Super-heavy satin anodized aluminum frame; 4" face; corners mitered for rigidity
- Tackable back panels in Claridge Cork, Fabricork, Designer Fabric and Hook-Fab
- ¼" tempered glass sliding doors with lock and key similar to patio doors
- Three 6-, 8-, 10-, or 12-inch wide glass shelves with standards and brackets

Options:

- Wood Box specify depth up to 24", is ½" thick oak or walnut grain low pressure laminate
- · Lights
- Medium or dark bronze anodize or powder coat finish in lieu of satin anodize
- · Standard sizes shown; cases can be constructed in virtually any size required

Number	Pair of Doors	Size (HxW)	Shipping Weight Ibs.
394	2	6' x 6'	360
395	2	6' x 8'	480
396	3	6' x 10'	600
397	3	6' x 12'	720
398	4	6' x 14'	840
399	4	6' x 16'	960

*For weight of unit with wood box, add approx. 5 lbs. per sq. ft. for OA case size to weight shown. Freight Class 125.

Premiere Freestanding Display Cases





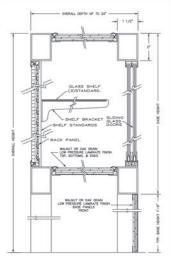
Features:

- Constructed in one continuous piece, Premiere cases do not require wall support
- Tackable back panels in Claridge Cork, Fabricork, Designer Fabric, Hook-Fab, and Tan Nucork. See pages 6-8 for color selections. Back panels also available in walnut or oak grain low pressure laminate.
- · Frame is heavy-gauge satin anodize aluminum; inside depth is 13-3/4"
- Oak or walnut grain low pressure laminate base and aluminum legs are 18" high
- · 3/16" tempered glass sliding doors with locks and keys, and three 6-,
 8-, 10- or 12-inch wide adjustable
- glass shelves
- · Floor leveling glides included

Options:

- Medium or Dark Bronze Anodize or Powder Coat Finish
- · Lights
- · Intermediate Sizes

Aluminum Legs		Pair of Doors	Size (HxW)	Weight Ibs.
456	470	1	5'6" x 4' x 1'4"	135
457	471	1	5'6" x 5' x 1'4"	400
458	472	1	5'6" x 6' x 1'4"	480
463	474	2	5'6" x 8' x 1'4"	640
465	475	2	5'6" x 10' x 1'4'	' 800
467	476	3	5'6" x 12' x 1'4'	' 544
469	478	3	5'6" x 16' x 1'4'	'1280



Premiere Wall Mounted Display Cases



Note: Specify shelf with width, frame finish and type and color of back panel.

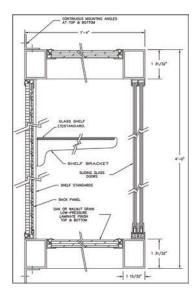
Features:

- · Constructed of heavy-gauge satin anodize aluminum
- · Inside depth is 13-3/4"
- Tackable back panels in Claridge Cork, Fabricork, Designer Fabric, Hook-Fab, and Tan Nucork. Back panels also available in walnut or oak grain low pressure laminate.
- 3/16" tempered glass sliding doors with locks and keys, and three 6-, 8-, 10- or 12-inch wide adjustable glass shelves
- · Angle hangers

Options:

- · Intermediate sizes available
- · Optional lights
- Medium or Dark Bronze anodize
 in lieu of satin anodize
- Powder Coat finish in lieu of satin anodize

Number	Pair of Doors	Size (HxW)	Weight Ibs.
481	1	5'6" x 4' x 1'4"	320
482	1	5'6" x 5' x 1'4"	400
483	1	5'6" x 6' x 1'4"'	480
484	2	5'6" x 8' x 1'4"	640
485	2	5'6" x 10' x 1'4"	800
486	3	5'6" x 12' x 1'4"	960
488	3	5'6" x 16' x 1'4"	1280



DESCRIPTION OF WORK

Section Includes:

- 1. Porcelain enamel chalkboards
- 2. Porcelain enamel markerboards
- 3. Tackboards and accessories

Related Sections:

- 1. Marker Walls and Tack Walls
- 2. Vertical and Horizontal Sliding Units
- 3. Glass Markerboards
- 4. Interactive Markerboards
- 5. Directories
- 6. Display Casework

REFERENCED STANDARDS A. ASTM-E 84

B. ASTM B221 C. PEI-1002

MANUFACTURERS

Visual display boards - chalkboards, markerboards, and tackboards - as manufactured by: Claridge Products & Equipment, Inc., Harrison, Arkansas 72602

MATERIALS

- A. All visual display boards shall be Series (architect to select from Series 1, 3, 4, 5, 8 or 185) factory laminated and factory framed chalkboards, markerboards or tackboards.
- B. Porcelain enamel Markerboards/ Chalkboards: All porcelain enamel markerboards and chalkboards shall be manufactured in accordance with the Porcelain Enamel Institute's specifications. The steel surface is pre-cleaned to ensure complete bond between the steel and the porcelain surface.
 - 1. LCS3 Markerboard and Porcelain Chalkboard: Made from cold-rolled steel, during a 3-coat process both steel surfaces receive a ground coat of porcelain enamel. Then, a color cover coat of porcelain is applied to one surface of the ground coat and is fusion bonded to the steel substrate at temperature necessary to reduce steel and porcelain stresses.
 - a. Face Sheet: LCS3 or Porcelain Chalkboard
 - b. Core Material: 7/16" Medium Density Fiberboard (MDF)

SUBMITTALS

A. Shop Drawings: Provide shop drawings for each type of visual display board required. B. Product Data: Provide technical data for materials specified. Include Material Safety Data Sheets, when applicable.

- C. Samples:
- 1. Manufacturer's color charts

2. Composition samples of face, core, backing material and trim to illustrate finish, color and texture.

OPERATION & MAINTENANCE

Include data on regular cleaning, stain removal, and precautions

REGULATORY REQUIREMENTS

Conform to applicable code for flame/smoke rating in tackboards in accordance with ASTM-E 84.

c. Backing: Moisture barrier back

- 2. Laminations: Shall be hot-type neoprene contact adhesive applied to both surfaces automatically. Each substrate to have minimum of 80% covering with 1.5-2.0 dry mils of adhesive. Panel components shall have uniform pressure applied mechanically over entire area. Laminations shall be made by face sheet manufacturer.
- 3. Sizes: Standard height is 4 feet (5' steel optional.) Porcelain markerboards and chalkboards shall be available in single piece lengths up to 16 feet.
- C. Tackboards: Architect to select from tackboards composed of 1/4" thick self-healing, burlap backed Claridge cork; Fabricork vinyl fabric on cork underlay; Hook-Fab fabric on cork underlay; Designer polyester fabric on cork underlay; or 1/4" Tan Nucork, all on 1/4" hardboard backing.
- D. Metal Trim and Accessories: Provide Series aluminum extrusions as manufactured by Claridge Products and Equipment, Inc. Trim shall be heavy gauge extruded aluminum and shall meet or exceed ASTM B221 Allov Standards. Finish to be etched and anodized satin finish standard. Color Anodized and Powder Coat Paint finished trim optional. Chalktray/ Marker Tray: Standard continuous, solid type aluminum Chalk Tray/ Marker Tray with ribbed section and injection molded end closures, or

QUALITY ASSURANCE

Provide items in this section as manufactured by: Claridge Products and Equipment, Inc. LCS porcelain writing surface is GREENGUARD and GREENGUARD GOLD certified.

FIELD CONDITIONS

Field measure prior to preparation of shop drawings and fabrication to ensure proper fit.

WARRANTY

Submit "Life of the Building" warranty, stating that under normal usage and maintenance, and when installed in accordance with manufacturer's instructions and recommendations, Claridge porcelain enamel steel chalkboard and markerboard writing surfaces are guaranteed for the life of the building. Guarantee covers replacement of defective boards but does not include removal or reinstallation cost.

standard continuous hollow tray with injection molded end closures; metal end closures optional.

Map Rail: Standard continuous 1" (2" optional) map rail with cork insert and end stops at the top of each chalkboard or markerboard, complete with the following accessories:

- 1. Map Hooks: Provide 2 map hooks for each map rail.
- 2. Roller Brackets: Provide ____ per map rail. 3. Flag Holder: Provide ____ per map rail.
- E. Colors: As selected from manufacturer's standard colors. Color charts on request.
- F. Adhesive: As recommended by manufacturer.

FABRICATION

- A. Shop assembly: Provide factory assembled chalkboard, markerboard, and tackboard units, except where field assembled units are required.
 - 1. LCS3 Porcelain Enamel Steel Markerboards or Porcelain Enamel Steel Chalkboards a. Face Sheet: Porcelain Enamel Steel

 - b. Core: 7/16" MDF
 - c. Backing: Moisture barrier back 2. Claridge Cork Tackboards
 - a. Face Sheet: 1/4" cork b. Binder: burlap

 - c. Backing: 1/4" hardboard

PROJECT CONDITIONS

- A. Verify before installation that interior moisture and temperature approximate normal occupied conditions.
- B. Verify that wall surfaces are prepared and ready to receive boards.

INSTALLATION

A. Deliver factory built units completely assembled in one piece without joints wherever

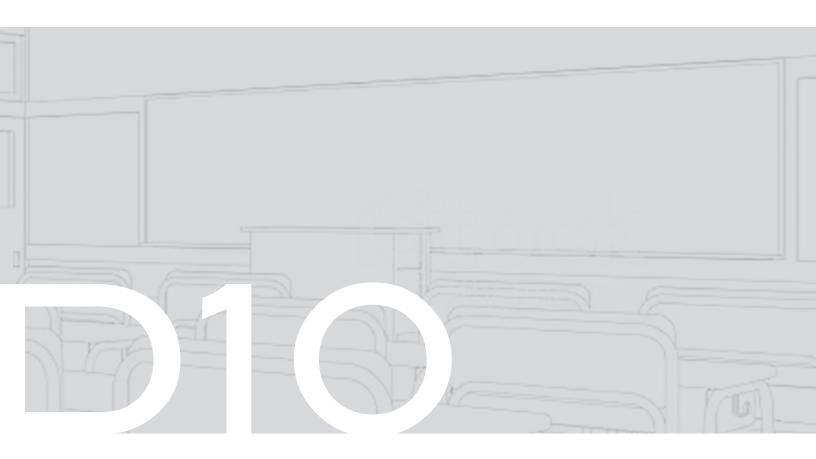
possible. Where dimensions exceed panel size, provide 2 or more pieces of equal length as acceptable at the factory, disassemble for delivery, and make final joints at the job site. Use H-bar at joints to maintain alignment.

- B. Follow manufacturer's instructions for storage and handling of units before installation.
- C. Install level and plumb, keeping perimeter trim straight in accordance with manufacturer's recommendations.

ADJUST AND CLEAN

- A. Verify that all required accessories are installed for each unit.
- B. At completion of work, clean surfaces and trim in accordance with manufacturer's recommendations, leaving all materials ready for use.

See www.claridgeproducts.com for complete specifications and CAD library.



The #1 Specified Brand In Education



800.434.4610 claridgeproducts.com



V050520