BALANCED PRESSURE TLV THERMOSTATIC STEAM TRAP MODELS L21S/L32S

500

BALANCED PRESSURE THERMOSTATIC TRAP WITH "FAIL OPEN" DESIGN

Benefits

Inline repairable steel-bodied traps with high air venting capability and light to medium condensate capacity for tracing and process equipment.

- 1. Patented "fail open" design for critical service.
- 2. Hardended stainless steel valve head and seat for maximum longevity.
- 3. Positive open-close operation reduces valve wear.
- 4. "Pressure-to-close" valve design improves life.
- 5. Valve, multiple diaphragms and casing have matching contours for high superheat capability and water hammer resistance.
- 6. Built-in screen promotes trouble-free service.
- 7. Self-draining for freeze protection in vertical use.
- 8. Flat mirror-finish valve head provides tightest sealing for energy efficiency and life.
- 9. Compact and capable of self adjusting to wide flow.
- 10. Easily cleanable and repairable design lowers maintenance costs.
- 11. Model L32SC with built-in check valve is available upon request.



455 °F

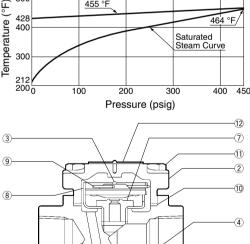
Specifications

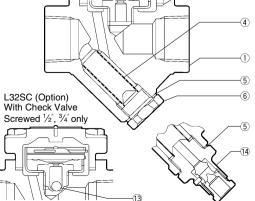
Model	L	.21S	L32S		
Connection		Screwed	Socket Weld	Screwed	Socket Weld
Size (in)		¹ / ₂ , ³ / ₄ , 1			
Max. Operating Pressure (psig) F	РМО	300 450		450	
Min. Operating Pressure (psig)		Vacuum			
Maximum Back Pressure		90% of Inlet Pressure			
Max. Operating Temp (°F)	тмо	see graph at right			
Max. Allowable Pressure (°F)	PMA		45	50	
Max. Allowable Temperature (°F)	ТМА		57	72	
Subcooling of X-element Fill (°F)		up to 11 (option : up to 40)			0)
Type of X-element		C6 (option : C22)			
Number of Diaphragms		4			

Connections and sizes in **bold** are standard

To avoid abnormal operation, accidents or serious injury, DO NOT use this product outside of the specification range. Local regulations may restrict the use of this product to below the conditions quoted.

No.	Description	Material	ASTM/AISI*	JIS
1	Body	Carbon Steel	A105	—
2	Cover	Carbon Steel	A105	—
3 ^R	X-element	Stainless Steel	—	—
(4)R	Screen	Stainless Steel	AISI430	SUS430
(5) ^{MR}	Screen Holder Gasket	Soft Iron	AISI1010	SUYP
6	Screen Holder	Carbon Steel	A105	—
(7) ^R	Valve Seat	Stainless Steel	AISI420F	SUS420F
(8) ^R	X-element Guide	Stainless Steel	AISI304	SUS304
9 ^R	Spring Clip	Stainless Steel	AISI304	SUS304
10 ^{MR}	Cover Gasket	Graphite/Stainless Steel	– /AISI316L	-/SUS316L
11	Cover Bolt	Carbon Steel	AISI1045	S45C
(12)	Nameplate	Stainless Steel	AISI304	SUS304
(13) ^R	Check Valve Ball	Stainless Steel	AISI440C	SUS440C
14	BD2 Blowdown Valve**	Cast Stainless Steel	A351 Gr.CF8	_





* Equivalent ** Option

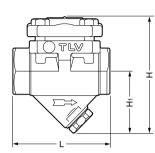
Replacement kits available: (M) maintenance parts, (R) repair parts

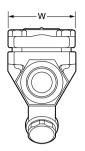
Consulting & Engineering Service

Dimensions

TLV

L21S/L32S Screwed





L21S/L32S		Screwe	d*	(in)		
	Size	L	H** H1**		W	Weight (Ib)
	1/2 3/4	3 ¹ ⁄8	3 ¹³ ⁄16	2	1 7⁄16	2.9
	1	3 ½16	4 ¹ / ₈	2 ³ ⁄ ₁₆	1 ¾	4.0

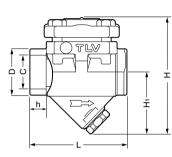
* NPT, other standards available

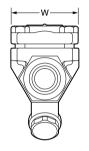
C/I 000

** With optional BD2 add approx. 11/16" to H and H1.

The optional model L32SC with internal check valve has the same dimensions and weights as model L32S.

• L21S/L32S Socket Weld



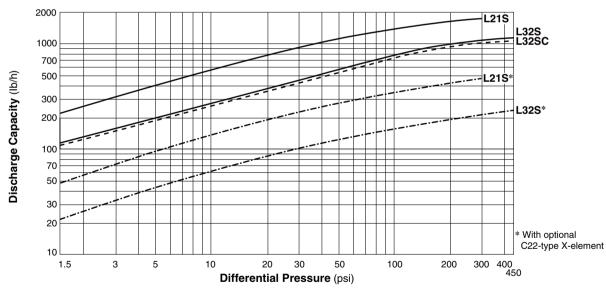


LZIS/LJZS Socket Weld*								(in)
Size	L	H**	H ₁ **	W	φD	φC	h	Weight (Ib)
1/2	31⁄8	313/16 2	•	1 7⁄16	1 ³ ⁄16	0.855	1/2	0.0
3⁄4			1716	1 ½16	1.065	⁹ ⁄16	2.9	
1	3 ½16	4 ¹ /8	2 ³ /16	1 ³ ⁄ ₄	1 ³ ⁄4	1.330	716	4.0

 37_{16} 4^{1}_{8} 2^{3}_{16} 1^{3}_{4} 1^{3}_{4} 1.330 * ASME B16.11-2005, other standards available

** With optional BD2 add approx. 11/16" to H and H1.

Discharge Capacity



1. Differential pressure is the difference between the inlet and outlet pressure of the trap. 2. Recommended safety factor: at least 2.

CAUTION

DO NOT DISASSEMBLE OR REMOVE THIS PRODUCT WHILE IT IS UNDER PRESSURE. Allow internal pressure of this product to equal atmospheric pressure and its surface to cool to room temperature before disassembling or removing. Failure to do so could cause burns or other injury. READ INSTRUCTION MANUAL CAREFULLY.

TLV: CORPORATION

13901 South Lakes Drive, Charlotte, NC 28273-6790 Tel: 704-597-9070 Fax: 704-583-1610 E-mail: tlv@tlvengineering.com https://www.tlv.com For Technical Service 1-800 "TLV TRAP"

Member of FC

Manufacturer CO., LTD. Kakogawa, Japan



is approved by LRQA Ltd. to ISO 9001/14001

SDS A2012-04 Rev. 4/2019 Products for intended use only. Specifications subject to change without notice.

Copyright C TLV