CSM-11

CSM-11HC Solenoid Control with Manual Operator





CSM-11



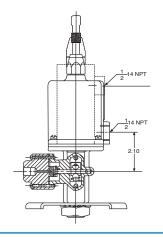
CSM-11HC

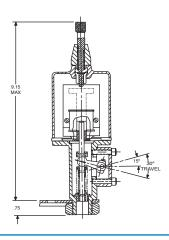
- · Positive Operation Through Full Pressure Range
- Both Manual and Electrical Operation
- Moving Parts of Solenoid are Cushioned
- Modular Pilot Assembly Provides for Easy Replacement and Minimum Down Time

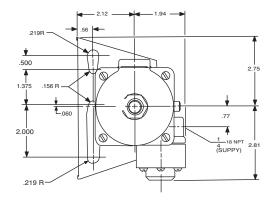
The Cla-Val CSM-11 and CSM-11HC* are direct-acting solenoid valves for use in four-way and three-way applications. They are continuous duty type controls which assures positive and dependable operation over the entire pressure range.

* CSM-11HC is used for larger valves.

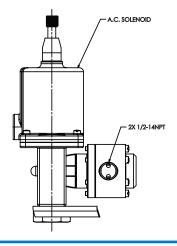
CSM-11

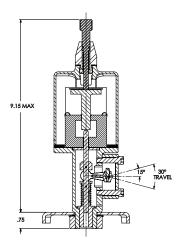


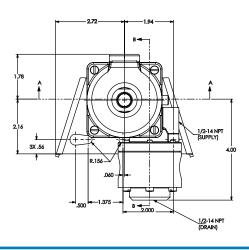




CSM-11HC







Operation

The Cla-Val Co. CSM-11/CSM-11HC Solenoid Control meets varied service requirements depending upon the flow pattern used. Catalog number SUFFIXES are used to designate specific flow patterns.

The valves are positioned to direct pressure into predetermined flow patterns by means of the solenoid and connecting linkage. The valve is a rotary disc, plate type, lapped for drip tight operation. The control is designed for manual as well as electric operation.

Purchase Specifications

The control shall include a continuous duty direct acting solenoid valve, and shall be designed for both manual and electrical operation. The valve shall be integral, of a rotary disc, plate type, and shall be actuated by the solenoid through a linkage. The control shall have the capability to be refurbished by the manufacturer.

When Ordering, Please Specify

- 1. Catalog No. CSM-11 or CSM-11HC
- 2. Include suffix of desired type of service Four-way or Three-Way
- 3. Voltage and Hertz

Volts	Amperes		Coil Resistance
(AC 60 Hz)	Holding	Inrush	Ohms
24	2.88	25.4	0.5
120	.575	5.1	14.1
208	.330	2.93	40
240	.288	2.54	58
440	.156	1.38	174
480	.143	1.27	233
Volts	Amperes		Coil Resistance
(AC 50 Hz)	Holding	Inrush	Ohms
110	.48	4.6	15.7
220	.24	2.3	66
240	.22	2.1	88

Service Specifications

Solenoid Enclosure - General Purpose, NEMA Type 3

CSM-11 Size (Fluid Connection)

1/4" NPT Supply Port and 1/8" NPT Connector Ports

CSM-11HC Size (Fluid Connection)

1/2" NPT Supply Port and 1/2" NPT Connector Ports

Operating Media Water, air, gas

Coil Insulation Class

Operating Pressure Temperature

Standard Materials


Class A (molded)

300 psi maximum working pressure

Water to 150°F maximum

(Fluid Contact) Bronze, Stainless Steel and Monel*
Aluminum Body—Stainless Steel Trim

*Other materials available - consult factory. Optional (Fluid Contact) 316SS Solenoid UL Listed - File E50675 Optional (All Metal Parts) 316SS





CLA-VAL

1701 Placentia Avenue · Costa Mesa, CA 92627

800-942-6326 • Fax: 949-548-5441 • Web Site: cla-val.com • E-mail: info@cla-val.com

CLA-VAL CANADA 4687 Christie Drive Beamsville, Ontario Canada LOR 1B4 Phone: 905-563-4963 E-mail sales@cla-val.ca CLA-VAL EUROPE
Chemin des Mésanges 1
CH-1032 Romanel/
Lausanne, Switzerland
Phone: 41-21-643-15-55
E-mail: cla-val@cla-val.ch

CLA-VAL UK
Dainton House, Goods Station Road
Tunbridge Wells
Kent TN1 2 DH England
Phone: 44-1892-514-400
E-mail: info@cla-val.co.uk

CLA-VAL FRANCE
Porte du Grand Lyon 1
ZAC du Champ du Périer
France - 01700 Neyron
Phone: 33-4-72-25-92-93
E-mail: cla-val@cla-val.fr

CLA-VAL PACIFIC
45 Kennaway Road
Woolston, Christchurch, 8023
New Zealand
Phone: 64-39644860
www.cla-valpacific.com
E-mail: info@cla-valpacific.com