





SELF-PRO MACHIN



SELF-PROPELLED
HYDROSTATIC MACHINES



BRUSHCUTTER

The Essential Multifunction Hydrostatic Machine

ILF Kommunal is a multifunction self-propelled tool-carrier equipped with a front quick coupling system that allows the installation of multiple attachments for management of vegetation, construction work and multi-season street maintenance.

Thanks to the fixed cabin and the front-mounted attachment, the operator can enjoy maximum visibility and comfort while working. In addition to the tool setted on the front side, it is possible to arrange different configurations to manage attachments also on the back side.

This self-propelled machine is equipped with the latest generation

Deutz engine that provides 143 HP in compliance with the

EPA Tier 4f anti-pollution regulations.





STRENGILIS

ILF KOMMUNAL





Safety and Comfort

- FOPS-ROPS certified cabin
- · High visibility panoramic windshield
- Excellent working ergonomics
- Stability Control Device



Quality

- Deutz 143 HP powerful engine
- EPA Tier 4f emission
- Heavy Duty hydrostatic transmission
- Main parts made with special steel



Multifunction

- Several tools available
- Green maintenance and forestry work
- Winter viability
- Construction work



Productivity

- Quick Connection System for the attachment
- More tools applicable at the same time
- Maximum maneuverability on all fields
- Maximum 360° visibility





MULTIFUNCTION

Multipurpose Machine for countless applications

ILF Kommunal is the ideal multifunction machine for those who daily have to face several kinds of job.
 Equipped with a quick attachment front system, this self-propelled machine can be quickly set up with several tools for green maintenance, construction sites work, all-season road services.
 Moreover, it is possible to arrange different configurations for the setting up of attachments on the back side.





3609WSBILL



GREAT VISIBILITY OF THE WHEEL



Total view of the Working Environment

When getting inside the ILF Kommunal the first surprising feature is the large windshield that offers a maximum 360° visibility for the full control of the working environment.

The adjustable steering wheel, comfortable seat and intuitive and ergonomic operation established immediately, a strong feeling between the operator and the machine, that, thanks to its equipment makes even the most tough working day much easier.





Maximum Safety and Comfort

ILF Kommunal cabin is certified according to the FOPS-ROPS regulation that guarantees the protection against overturning and objects fall.

The cabin is completely isolated and efficiently air-conditioned thanks to a sealing system: soft gasket are set on fixed and mobile glasses and the cabin is installed on elastic supports on sustain points. In this way, this multifunction machine is suited for working in dusty and noisy environments for many hours per day, still keeping a high level of comfort.

> The cabin is available in three versions: STANDARD - COMFORT - PRESTIGE









- · Tilting and adjustable steering wheel.
- On-board computer for diesel engine
- Tilting and height-adjustable steering column.
- Adjustable air suspension seat.
- Electric reverser of the machine direction.
- · Air conditioning system.
- Anti-pollen air conditioning filter.
- · Adjustable armrest with joystick.
- · Rear windows darked anti u.v.
- Front windscreen wiper.
- Rotating LED lamp.
- Divisible cabin door 60/40.
- Rear glove box.
- Internal courtesy light.
- External electrical socket 12 volt.
- Side pocket.
- Document holder.
- Cigarette lighter.
- · Left rear-view mirror.
- Coat hanger.

In addition to the installation of the cabine "STANDARD"

- Cruise Control.
- Instant reverse pedal.
- · Radio with Bluetooth/DAB.
- · Retractable sunshade on front windshield.
- LED working lights.
- GRAMMER MAXIMO XXL seat with air suspension and adjustable lumbar shock absorber

In addition to the installation of the cabine "COMFORT"

- · Monitor screen with 1 camera.
- Second flashing lights.
- Porthole with grille, curtain and windscreen wiper.
- · Windshield wiper on the right side.
- Fire extinguisher.
- GRAMMER MAXIMO EVOLUTION DYNAMIC seat with larger seat dimensions, air suspension system, longitudinal shock absorber, side suspension, lumbar shock absorber and active climate control system



ADJUSTABLE STEERING WHEEL



MONITOR SCREEN WITH CAMERA




TOP PORTHOLE WITH GRILLE

MUHHHHMC

Multifunction Machine

The idea at the base of ILF Kommunal project is the extreme level of configuration. Hook and release quick system for the attachment allow a fast re-configuration of the machine, for switching from one kind of job to a completely dfferent one, with a significant cost reduction. Moreover, upon request, it is possible to easily adapt third parts attachments.





UNIVERSAL FRONT ATTACHMENT CONNECTION WITH DIN PLATE









3 POINTS FIXED ATTACHMENT





FRONT LOADER









FRONT APPLICATIONS

- Boom
- Front loader
- Front lifter
- Multipurpose bucket
- Concrete mixer bucket
- Pallet forks
- Snow blade
- Snow plow
- Snow blower
- Guardrail mower
- Mower
- Sweeper

REAR APPLICATION

- Blower
- Salt spreader
- Tow hook

LATERAL APPLICATION

• Shrek - barrier mowing disc

QUICKATTACHMENT



EASY AND FAST FRONT ATTACHMENT


The exclusive Energreen quick change design for ILF Kommunal has been inspired by the opportunity for a single operator to hook the attachment in complete autonomy.

The system is smart: align the machine with the attachment, insert the guides, block the unit through the hydraulic hook device, connect all hydraulic circuits with only one plate... and now you are ready to experience the maximum work performance!

The hydraulic couplings interface is composed by a unique connection plate equipped with an exhaust system that drains the residual pressure in order to make the lock/unlock system much easier.







CONNECT Quick Attachment System

The exclusive quick attachment CONNECT system of ILF Kommunal allows the operator to set the attachments on the front side in a easy and fast way, while sitting in the cabin.

It is composed with two ultra-resistent Hardox® slides, integrated into the frame through two bushing for the self-centering of the attachment and with a piston lock valve that allows to lock the two safety hooks.



16





COMPACT

5.521'

COMPACT

7.224'



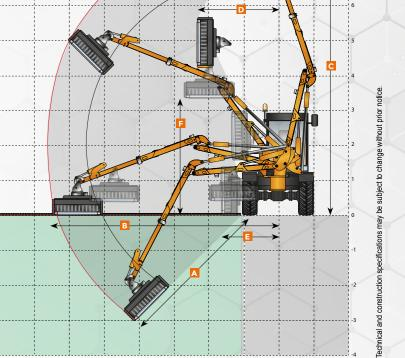
The main feature of the COMPACT boom is the adjustable geometry parallelogram.

This one allows to reduce the total size of the boom, cancelling the dead zones on the road edges (in heght too) and it also allows to extend lenghtwise the tool in only one move.

This movement is perfect when pruning the tops of hedges.

* Variable dimensions depending on the attachment

MOD.	Α	В	С	D	E	F	
6.5	15'	22'	28'	8'	5'	11′	
7.2	17'	24'	29'	8'	5'	11'	





FAST 9

FAST 24

FAST 30

20

Al

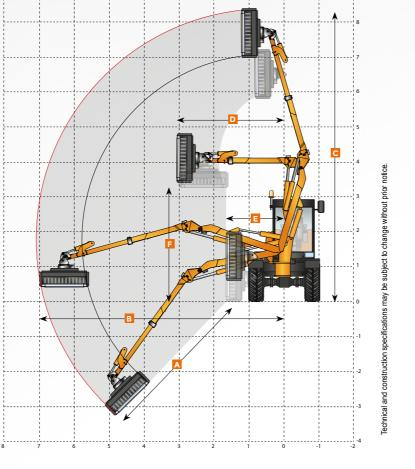
FAST BOOM

The FAST telescopic boom has been designed to work with an extension up to 29 ft and to reach a maximum height of 33 ft. Its particular geometry enhances the characteristics for road maintenance where it is required a combination of mowing along the roadside and a final work of deep trimming. The sturdy telescopic extension** allows great work flexibility and maximum performance even in difficult situations.

** Fast 7 / Fast 9

MOD.	Α	В	С	D	Е	F
FAST 6	11,5'	19,6'	24'	10'	5,2'	10,5'
FAST 7	15,5'	23'	27,6'	10,3'	5,4'	10,6'
FAST 9	22.4'	29'	33'	11'	6'	10,7

All dimensions are to be considered with a 120 cm NEW SPEED flail head in the most extreme fixing position.



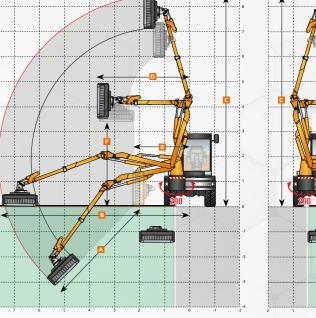


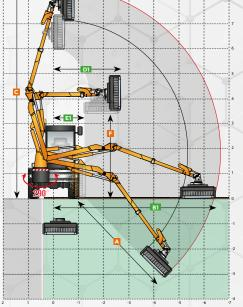
ORBITAL 26'

ORBITAL 8 is a sturdy telescopic boom designed to work on both sides of the street while maintaining minimum size on the road. This is possible thanks to a 290° rotating unit and to a hydraulic sideshift that allows the boom to make a horizontal movement from right to left

and vice versa.







WORK WITH RIGHT BOOM

WORK WITH LEFT BOOM

Α	В	С	D	E	F	B1	DI	E1
17,4'	24,6'	27,5	11,8′	7,2'	10,5'	21,3'	8,5'	4'

All dimensions are to be considered with a 120 cm NEW SPEED flail head in the most extreme fixing position.

21



THE SUITABLE TOOL FOR EVERY JOB



NEW SPEED



FORESTRY HEAD



SAW BAR



CUTTER BAR



POWER SHEARS



STUMP GRINDER



EXTRA TRUNK

FORC-ONE



ORANGE PEEL GRAPPLE



DITCH CLEANER











ROTATOR UNIT ROTATOR UNIT FOR 180° ATTACHMENT ROTATION



NEW SPEED 47" and 59" **FLAIL HEAD**

Special steel frame - Standard frontal hydraulic opening Adjustable roller - Five types of rotor shaft Engine 35 cc - Cutting diameter 3 ½" max. (Hydraulic opening is removable)



RAIBER DISCOVERY 840 BARRIER MOWER















22



CONSTRUCTION WORK

The Best option for Construction Work!

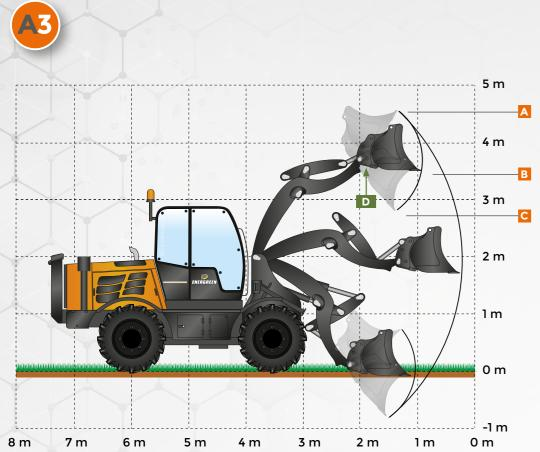
Energreen ILF Kommunal can be considered as a construction work machine, for excavation and earthmoving activity, able to respond quickly and completely to the frequent restoration or maintenance works that a municipal authority normally has to face.

Thanks to the front loader equipped
with hydraulic quick change and various tools equipped
also with quick couplings, the machine becomes extremely multifunctional
and able to perform multiple jobs even in the construction sector
such as earthmoving, transport of goods on pallet, sweeper, etc.











FRONT LOADER

FRONT LOADER with quick coupling. It is equipped with hydraulic quick release for the attachment: bucket, mixer bucket, forks. Maximum reliability and lifting power up to 13 ft high.

Α	В	С	D Load that can be lifted	ft ³ Bucket volume	
15'	11'	9,	3527 lbs	7,06 ft ³	



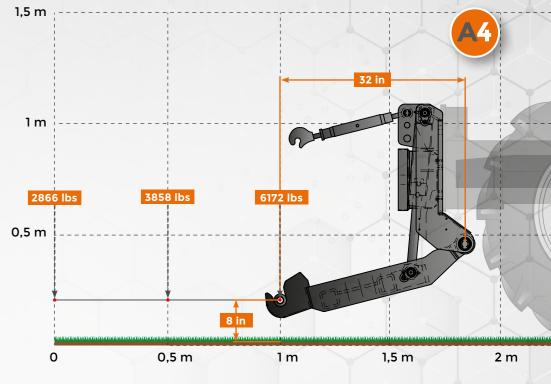






LINKAGE "HERCULES"

The **HERCULES** 3-point hitch with PTO front connection makes the ILF Kommunal a highly efficient machine in any kind of situation considering the possibility to install a wide range of commercial accessories by controlling them directly from the cabin, with full and direct control of all working operations.









BUCKET MOD. 4X1 STANDARD BUCKET **BUCKET MIXER** FORKLIFT ATTACHMENT

26

FRONT SHREDDER

SIDE SNOW BLOWER



SERVICE

The solution for winter problems

The wide range of winter accessories that can be installed on the ILF Kommunal makes the machine particularly efficient both for salt spreading activity and for the removal of the snow-covered roadway.

RELIABILITY IN EVERY CRITICAL SITUATION











ILF KOMMUNAL



DEUTZ Power Engine


ILF Kommunal is equipped with a 143 HP 4-cylinder inline engine with liquid-cooled, external exhaust gas recirculation and EPA Tier 4f emissions.

The powerful Common Rail injection system at high pressure and the electronic engine control (EMR) with intelligent link to the drive management ensure optimum engine performance at low fuel consumption.

- Minimum consumption of operative liquids compared to competitors.
 - Technical support and diagnosis provided by DEUTZ's worldwide service network.







AGLIA

Agility and Accurancy in the Movements

The multifunction soul of this machine is highlighted also from the 4-wheel drive traction system, all steering, hydraulically configurable from the cab control in 3 different operating modes:

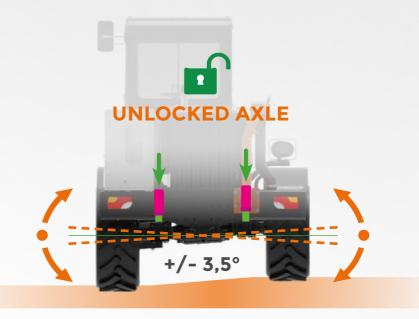
- 2 front steering wheels, for the maximum agility on road movement.
- 4 steering wheels, a system that halves the turning range of the machine, ideal for working in narrow areas.
- 4 parallel steering wheels (crab), useful for moving special tools or for moving away from an obstacle.

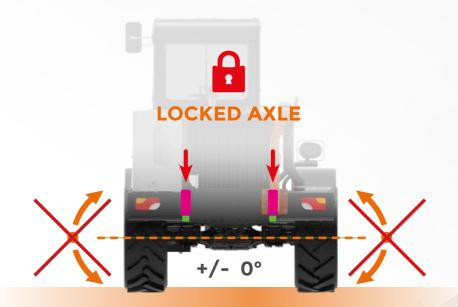













Stability Control Device

The **Stability Control Device** allows to lock the rear axle shift, increasing the stability of the machine, in order to guarantee the maximum level of performance and safety for the operator. This plus is given by two hydraulic jacks fixed on the chassis of the machine and controlled by the operator inside the cab.



32











AUTO LUBE Automatic greasing system OPTIONAL

The AUTO LUBE system is built with an electric greasing pump, electronically controlled, that allows to work independently and to be programmed to ensure the best grease of pins and bushing of the boom and of hydraulic cylinders.

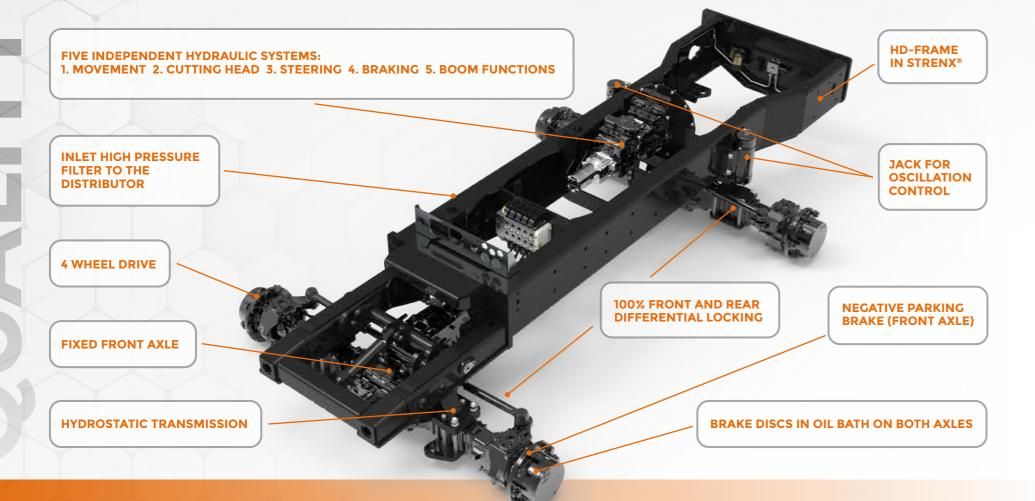
Moreover, this system allows an important reduction of maintenance hours.



JOYSTICKSimple and intuitive

High quality joystick with proportional main controls that allows a precise and smooth control of the attachments.

It allows to move up to 3 boom functions at the same time with an excellent gradual movement.











Multifunction Machine for 1000 applications

ILF Kommunal is a multifunction machine, essential for those who use different attachments for multiple jobs.

It can be configured very quickly
with the quick coupling system of the attachment.
The wide range of accessories available makes it
uncomparable from the economic point of view if compared
to an agricultural tractor. It can be used for vegetation
and winter roads maintenance, it can replace dedicated
machines such as sweepers, forklifts or wheel loaders, etc.

ILF Kommunal is the best choice for a year-round use, a unique multifunction tool!





Compressor air set with tank (1,8 gal)









TIRES

38

CONTINENTAL / MITAS MPT 445/65 R 22,5



MICHELIN XF 18 445/70 R 19,5



CABIN

Cabin homologation	ROPS - FOPS (1st level)
Steering wheel	Adjustable
Joystick	Electronic
Air conditioning	Electronic
Rear glasses	Darkened anti UV
Adjustable seat	Air suspensior
Power socket	12 V
Battery switch	Automatic

ENGINE

Brand	Deutz TCD 3.6
Type	4 Cylinders Diesel
Power	143 HP
Injection	Common Rail
Exhaust emissions	EPA Tier 4f
Alternator	120 A.
Fuel tank capacity	42 gal
Reversible self cleaning fan	CLEANFIX (optional)
Pre-heating air engine intake	
Air intercooler radiator	
Reinforced cooler radiator	
Computer for visualization engine data	

HYDRAULIC SYSTEM

Pumps and motors in closed circuits	
High flow pump	Piston
Trasmission pump	Piston
Pumps and motors in open circuits	
Boom movements	Gear
Brakes system	Gear
Steering system	Gear
Hydraulic distributor	Proportional
Hydraulic oil	Standard: ISOVG H46

TRANSMISSION AND BRAKES

1141151111551011	Tiyurostatic
Traction	4x4 (permanent)
4 steering wheels radius	7,6 ft
Tires	Standard: 445/65 R. 22,5
Speed variation 0 - 24 mph	
Manual gearbox	2 gears
Wheel alignment	Electronic control
Front axle	Fixed
Rear axle	Oscillating
Steering axles	2 steering axles
Axle block	Front 100%
	Rear 100%
Parking brake	Negative
Service brakes 6 d	

SIZE AND WEIGHT

A Height	116 in
B Width	89* - 97** in
C Length	176 in
D Wheelbase	69 in
Peso (Without attachment)	14.374 lb
Peso (With attachment)	23.148 lb







TIRES - ACCESSORIES - OPTIONAL





SELF-PROPELLED LYDROSTATIC MACHINES

Local dealership



ENERGREEN America 227 Trade Ct. Aiken SC 29805 USA Phone 470 989 2600 info@energreenamerica.com www.energreenamerica.com PROFESSIONAL MACHINES AND ATTACHMENT





